UNITED STATES SECURITIES AND EXCHANGE COMMISSION

Washington, D.C. 20549

FORM 10-K

V	Annual report pursuant to Sec For the fiscal year ended June 29, 200	tion 13 or 15(d) of the Securities Exchan	ge Act of 1934
	Transition report pursuant to S	Section 13 or 15(d) of the Securities Exch	nange Act of 1934
		Commission File Number 0-25150	
		SECURITY CORPO	DRATION
	Wisconsin		39-1804239
	(State of Incorporation)	(I.R.S	. Employer Identification No.)
	<u>3333</u>	West Good Hope Road, Milwaukee, WI 53209 (Address of principal executive offices)	
		(414) 247-3333	
	(Regi	strant's telephone number, including area code)	
	Securiti	es registered pursuant to Section 12(b) of the Act:	
	Title of each class	Name o	of exchange on which registered
	Common Stock, \$.01 par value		he NASDAQ Stock Market
	Securiti	es registered pursuant to Section 12(g) of the Act: None (Title of Class)	
Indicate by	check mark if the registrant is a well-known se	asoned issuer, as defined in Rule 405. ☐ Yes 🗹	No
Indicate by	check mark if the registrant is not required to	file reports pursuant to Section 13 or Section 15(d)	of the Act. □ Yes ☑ No
during the p		all reports required to be filed by Section 13 or 15 lthat the registrant was required to file such report	
	rant's knowledge, in definitive proxy or infor	ursuant to Item 405 of Regulation S-K is not conta nation statements incorporated by reference in Par	
		celerated filer, an accelerated filer, a non-accelerate and "smaller reporting company" in Rule 12b-2 or	
Large ac	celerated filer Accelerated file	er ☑ Non-accelerated filer ☐ (Do not check if a smaller reporting	1 0 1 2
Indicate by	check mark whether the registrant is a shell co	mpany (as defined in Rule 12b-2 of the Exchange	Act). ☐ Yes ☑ No
Registrant's December 2	most recently completed second quarter), was 8, 2007, on the NASDAQ Global Market). Sha	held by non-affiliates of the registrant as of Decen approximately \$144,350,000 (based upon the las res of common stock held by any executive office ed to be affiliates. This determination of affiliate s	t reported sale price of the Common Stock at r or director of the registrant have been excluded
On August 8	s, 2008, there were outstanding 3,270,904 sha	res of \$.01 par value Common Stock.	
	s, 2008, there were outstanding 3,270,904 sha	res of \$.01 par value Common Stock.	

Documents Incorporated by Reference

Part of the Form 10-K
Document into which incorporated

Portions of the Annual Report to Shareholders for the fiscal year ended June 29, 2008.

I, II, IV

Portions of the Proxy Statement dated August 29, 2008, for the Annual Meeting of Shareholders to be held on October 7, 2008.

Ш

PROSPECTIVE INFORMATION

A number of the matters and subject areas discussed in this Form 10-K as well as in portions of the Company's 2008 Annual Report to Shareholders and the Company's Proxy Statement, dated August 29, 2008, which are incorporated herein by reference, contain "forward-looking statements" within the meaning of the Private Securities Litigation Reform Act of 1995. These statements may be identified by the use of forward-looking words or phrases such as "anticipate," "believe," "would," "expect," "intend," "may," "planned," "potential," "should," "will" and "could." These statements include expected future financial results, product offerings, global expansion, liquidity needs, financing ability, planned capital expenditures, management's or the Company's expectations and beliefs, and similar matters discussed in this Form 10-K. The discussions of such matters and subject areas are qualified by the inherent risks and uncertainties surrounding future expectations generally, and also may materially differ from the Company's actual future experience.

The Company's business, operations and financial performance are subject to certain risks and uncertainties, which could result in material differences in actual results from the Company's current expectations. These risks and uncertainties include, but are not limited to, general economic conditions, in particular relating to the automotive industry, customer demand for the Company's and its customers' products, competitive and technological developments, customer purchasing actions, foreign currency fluctuations, costs of operations and other matters described under "Risk Factors" in the Management's Discussion and Analysis section of the Company's 2008 Annual Report to Shareholders, which is incorporated herein by reference in Item 1A of this report and in the Company's other filings with the Securities and Exchange Commission.

Shareholders, potential investors and other readers are urged to consider these factors carefully in evaluating the forward-looking statements and are cautioned not to place undue reliance on such forward-looking statements. The forward-looking statements made herein are only made as of the date of this Form 10-K and the Company undertakes no obligation to publicly update such forward-looking statements to reflect subsequent events or circumstances occurring after the date of this Form 10-K.

2

TABLE OF CONTENTS

PART I

Item 1. Business

Item 1A. Risk Factors

Item 1B. Unresolved Staff Comments

Item 2. Properties

Item 3. Legal Proceedings

Item 4. Submission of Matters to a Vote of Security Holders

PART II

Item 5. Market for Registrant's Common Equity, Related Stockholder Matters and Issuer Purchases of Equity

Securities

Item 6. Selected Financial Data

Item 7. Management's Discussion and Analysis of Financial Condition and Results of Operations

Item 7A. Quantitative and Qualitative Disclosures About Market Risk

Item 8. Financial Statements and Supplementary Data

Item 9. Changes In and Disagreements with Accountants on Accounting and Financial Disclosure

Item 9A. Controls and Procedures

Item 9B. Other Information

PART III

Item 10. Directors and Executive Officers and Corporate Governance

Item 11. Executive Compensation

Item 12. Security Ownership of Certain Beneficial Owners and Management and Related Shareholder Matters

Item 13. Certain Relationships and Related Transactions and Director Independence

Item 14. Principal Accountant Fees and Services

PART IV

Item 15. Exhibits and Financial Statement Schedules

SIGNATURES

EXHIBIT INDEX

Annual Report to Shareholders

Consent of Independent Registered Public Accounting Firm

Certification

Certification

PART I

Item 1. Business

The information set forth under "Company Description" which appears on pages 5 through 10 of the Company's 2008 Annual Report to Shareholders is incorporated herein by reference. For information as to export sales, see the information set forth under "Notes to Financial Statements-Export Sales" included on page 35 of the Company's 2008 Annual Report to Shareholders, which is incorporated herein by reference.

Emerging Technologies

Automotive vehicle access systems, which are both theft deterrent and consumer friendly, are being developed as electro-mechanical devices. Electronic companies are developing user identification systems such as bio-systems, card holder (transmitter) systems, etc., while mechanical locks, keys, housings, and latches are evolving to accommodate the electronics. This will result in more secure vehicles and eventually accommodate passive entry and passive start systems. The Company believes it is positioning itself as a vehicle access control supplier by building its product, engineering and manufacturing expertise in the required electro-mechanical products, which include vehicle access latches, keys with remote entry electronic systems, and housing-ignition systems with passive start capabilities.

These technologies benefit the Company by increasing the potential customer base as a Tier 2 supplier while attaining Tier 1 status on some product lines and adding additional product line availability.

Sources and Availability of Raw Materials

The Company's primary raw materials are high-grade zinc, brass, magnesium, aluminum and plastic resins. These materials are generally available from a number of suppliers, but the Company has chosen to concentrate the sourcing with one primary vendor for each commodity. The Company believes its sources for raw materials are very reliable and adequate for our needs. The Company has not experienced any significant long term supply problems in its operations and does not anticipate any significant supply problems in the foreseeable future. See further discussion under "Risk Factors-Sources of and Fluctuations in Market Prices of Raw Materials" included on pages 17 and 18 of the Company's 2008 Annual Report to Shareholders, which is incorporated herein by reference.

Patents, Trademarks and Other Intellectual Property

The Company believes that the success of its business will not only result from the technical competence, creativity and marketing abilities of its employees but also from the protection of its intellectual property through patents, trademarks and copyrights. As part of its ongoing research, development and manufacturing activities, the Company has a policy of seeking patents on new products, processes and improvements when appropriate.

Although, in the aggregate, the patents discussed above are of considerable importance to the manufacturing and marketing of many of its products, the Company does not consider any single patent or trademark or group of patents or trademarks to be material to its business as a whole, except for the STRATTEC and STRATTEC with logo trademarks.

The Company also relies upon trade secret protection for its confidential and proprietary information. The Company maintains confidentiality agreements with its key executives. In addition, the Company enters into confidentiality agreements with selected suppliers, consultants and associates as appropriate to evaluate new products or business relationships pertinent to the success of the Company. However, there can be no assurance that others will not independently obtain similar information and techniques or otherwise gain access to the Company's trade secrets or that the Company can effectively protect its trade secrets.

Dependence Upon Significant Customers

A very significant portion of the Company's annual sales are to General Motors Corporation, Delphi Corporation, Ford Motor Company, and Chrysler LLC. These four customers accounted for approximately 75 percent of the Company's net sales in 2008 and 80 percent of the Company's net sales in both 2007 and 2006. Further information regarding sales to the Company's largest customers is set forth under the caption "Risk Factors — Loss of Significant Customers, Vehicle Content, Vehicle Models and Market Share" included on page 17 of the Company's 2008 Annual Report to Shareholders and "Notes to Financial Statements-Sales and Receivable Concentration" included on page 35 of the Company's 2008 Annual Report to Shareholders, both of which are incorporated herein by reference.

The products sold to these customers are model specific, fitting only certain defined applications. Consequently, the Company is highly dependent on its major customers for their business, and on these customers' ability to produce and sell vehicles which utilize the Company's products. The Company has enjoyed relationships with General Motors Corporation, Chrysler LLC, Ford Motor Company, Delphi Corporation and other customers in the past, and expects to do so in the future. However, a significant change in the purchasing practices of, or a significant loss of volume from, one or more of these customers could have a detrimental effect on the Company's financial performance.

The Company has recently added resources and increased its emphasis on the New Domestic and the Tier 1 customer base in order to lessen the Company's dependence upon its significant customers.

Sales and Marketing

The Company provides its customers with engineered locksets, steering column lock housings, latches and other access products which are unique to specific vehicles. Any given vehicle will typically take 1 to 3 years of development and engineering design time prior to being offered to the public. The locksets, lock housings and latches are designed concurrently with the vehicle. Therefore, commitment to the Company as the production source occurs 1 to 3 years prior to the start of production. The Company employs an engineering staff that assists in providing design and technical solutions to its customers. The Company believes that its engineering expertise is a competitive advantage and contributes toward its strong market position. For example, the Company believes it regularly provides innovative design proposals for new model ignition locks, door locks, latches and ignition lock housings to its customers that will improve vehicle security system quality, theft deterrence and system cost.

The typical process used by automotive manufacturers in selecting a lock, lock housing or latch supplier is to offer the business opportunity to the Company and several of the Company's competitors. Each competitor will pursue the opportunity, doing its best to provide the customer with the most attractive proposal. Price pressure is strong during this process but once an agreement is reached, a commitment is made for each year of the product program. Typically, price reductions resulting from productivity improvement by the Company are included in the contract and are estimated in evaluating each of these opportunities by the Company. A blanket purchase order, a contract indicating a specified part will be supplied at a specified price during a defined time period, is issued by customers for each model year. Production quantity releases or quantity commitments are made to that purchase order for weekly deliveries to the customer. As a consequence and because the Company is a "Just-in-Time" supplier to the automotive industry, it does not maintain a backlog of orders in the classic sense for future production and shipment.

Competition

The Company competes with domestic and foreign-based competitors on the basis of custom product design, engineering support, quality, delivery and price. While the number of direct competitors is currently relatively small, the automotive manufacturers actively encourage competition between potential suppliers. The Company has a large share of the North American market for its lock and key products because of its ability to provide total value, which is a beneficial combination of price, quality, technical support, program management innovation and aftermarket support. In order to reduce lockset or housing production costs while still offering a wide range of technical support, the Company utilizes assembly and component manufacturing operations in Mexico, which results in lower labor costs as compared to the United States.

As locks become more sophisticated and involve additional electronics, competitors with specific electronic expertise may emerge to challenge the Company. To address this, the Company has strengthened its electrical engineering knowledge and service. It is also working with several electronics suppliers to jointly develop and supply these advanced products.

The Company's lockset and housing competitors include Huf North America, Ushin-Ortech, Tokai-Rika, Alpha-Tech, Valeo, Honda Lock, Methode, and Shin Chang. For additional information related to competition, see the information set forth under "Risk Factors-Highly Competitive Automotive Supply Industry" included on page 18 of the Company's 2008 Annual Report to Shareholders, which is incorporated herein by reference.

Research and Development

The Company engages in research and development activities pertinent to automotive access control. A major area of focus for research is the expanding role of vehicle access via electronic interlocks and modes of communicating authorization data between consumers and vehicles. Development activities include new products, applications and product performance improvements. In addition, specialized data collection equipment is developed to facilitate increased product development efficiency and continuous quality improvements. For fiscal years 2008, 2007, and 2006, the Company spent approximately \$2,900,000, \$2,200,000, and \$2,300,000, respectively, on research and development. The Company believes that, historically, it has committed sufficient resources to research and development and anticipates increasing such expenditures in the future as required to support additional product programs associated with both existing and new customers. Patents are pursued and will continue to be pursued as appropriate to protect the Company's interests resulting from these activities.

Customer Tooling

The Company incurs costs related to tooling used in component production and assembly. See the information set forth under "Notes to Financial Statements-Customer Tooling in Progress" included on page 24 of the Company's 2008 Annual Report to Shareholders, which is incorporated herein by reference.

Environmental Compliance

As is the case with other manufacturers, the Company is subject to Federal, state, local and foreign laws and other legal requirements relating to the generation, storage, transport, treatment and disposal of materials as a result of its housing, lock and key manufacturing and assembly operations. These laws include the Resource Conservation and Recovery Act (as amended), the Clean Air Act (as amended), the Clean Water Act of 1990 (as amended) and the Comprehensive Environmental Response, Compensation and Liability Act (as amended). The Company has an environmental management system that is ISO-14001 certified. The Company believes that its existing environmental management system is adequate and it has no current plans for substantial capital expenditures in the environmental area.

As discussed in "Notes to Financial Statements-Commitments and Contingencies" included on pages 28 and 29 of the Company's 2008 Annual Report to Shareholders, which is incorporated herein by reference, a site at the Company's Milwaukee facility is contaminated by a solvent spill from a former above-ground solvent storage tank located on the east side of the facility, which occurred in 1985. This situation is being monitored by the Company.

The Company does not currently anticipate any materially adverse impact on its financial statements or competitive position as a result of compliance with Federal, state, local and foreign environmental laws or other legal requirements. However, risk of environmental liability and charges associated with maintaining compliance with environmental laws is inherent in the nature of the Company's business and there is no assurance that material liabilities or charges could not arise.

Employees

At June 29, 2008, the Company had approximately 2,000 full-time employees, of which approximately 217 or 10.9 percent were represented by a labor union, which accounts for all production associates at the Company's Milwaukee facility. In June 2008, a new contract with the unionized associates was ratified and is effective through June 30, 2012. During June 2001, there was a 16-day strike by the represented employees at the Company's Milwaukee facility. Further information regarding the strike, work stoppages and other labor matters are discussed under "Risk Factors-Disruptions Due to Work Stoppages and Other labor Matters" included on page and 18 of the Company's 2008 Annual Report to Shareholders, which is incorporated herein by reference.

Available Information

The Company maintains its corporate website at www.strattec.com and makes available, free of charge, through this website its code of business ethics, annual report on Form 10-K, quarterly reports on Form 10-Q, current reports on Form 8-K and amendments to those reports that the Company files with, or furnishes to, the Securities and Exchange Commission (the "Commission") as soon as reasonably practicable after the Company electronically files such material with, or furnishes it to, the Commission. The Company is not including the information contained on or available through its website as a part of, or incorporating such information by reference into, this Annual Report on Form 10-K. This report includes (or incorporated by reference) all material information about the Company that is included on the Company's website and is otherwise required to be included in this report.

Item 1A. Risk Factors

The information set forth under "Risk Factors" which appears on pages 17 and 18 of the Company's 2008 Annual Report to Shareholders is incorporated herein by reference.

Item 1B. Unresolved Staff Comments

None.

Item 2. Properties

The Company has three manufacturing plants, one warehouse, and a sales office. These facilities are described as follows:

Location	Туре	Sq. Ft.	Owned or Leased
Milwaukee, Wisconsin	Headquarters and General Offices; Component Manufacturing, Assembly		
	and Service Parts Distribution	352,000	Owned
Juarez, Chihuahua Mexico	Subsidiary Offices and Assembly	97,000	Owned
Juarez, Chihuahua Mexico	Subsidiary Offices, Key Finishing Injection Molding and Assembly		
	Operations	62,000	Leased
El Paso, Texas	Finished Goods Warehouse	38,000	Leased**
Troy, Michigan	Sales and Engineering Office for Detroit Customer Area	7,700	Leased**

^{**} Leased unit within a complex.

The Company is currently constructing a new manufacturing facility in Juarez, Mexico. The land was purchased in March 2008. The new facility will replace the current leased facility where key finishing injection molding and assembly operations are located. The square footage of the new facility will total 134,000. The Company believes that with the construction of the new plant, its production facilities will be adequate for the foreseeable future.

Item 3. Legal Proceedings

In the normal course of business the Company may be involved in various legal proceedings from time to time. The Company does not believe it is currently involved in any claim or action the ultimate disposition of which would have a material adverse effect on the Company's financial statements.

Item 4. Submission of Matters to a Vote of Security Holders

There were no matters submitted to a vote of shareholders during the fourth quarter of fiscal 2008.

PART II

Item 5. Market for Registrant's Common Equity, Related Stockholder Matters and Issuer Purchases of Equity Securities

The Company's Board of Directors authorized a stock repurchase program on October 16, 1996, and the program was publicly announced on October 17, 1996. The Board of Directors has periodically increased the number of shares authorized for repurchase under the program. At June 29, 2008, the number of shares of the Company's common stock authorized for repurchase under the program totaled 3,639,395. On August 19, 2008, the Board of Directors authorized an additional 200,000 shares for repurchase under the program. The program currently authorizes the repurchase of the Company's common stock from time to time, directly or through brokers or agents, and has no expiration date. Over the life of the repurchase program through June 29, 2008, a total of 3,461,333 shares have been repurchased at a cost of approximately \$130.2 million. Subsequent to June 29, 2008, an additional 172,500 shares were repurchased at a cost of approximately \$5.7 million.

Issuer Purchases of Equity Securities:

	Total	Average	Total Number	Maximum Number
	Number	Price	Of Shares Purchased	Of Shares that May
	Of Shares	Paid Per	As Part of Publicly	Yet be Purchased
Period	Purchased	Share	Announced Program	Under the Program
March 31, 2008 - May 4, 2008	18,928	\$38.27	18,928	179,462
May 5, 2008 - June 1, 2008	1,400	\$36.78	1,400	178,062
June 2, 2008 - July 29, 2008		_		178,062
Total	20,328	\$38.16	20,328	178,062

The Company's common stock is traded on the NASDAO Global Market under the symbol "STRT."

The information set forth under "Financial Summary — Quarterly Financial Data (Unaudited)" included on page 39 of the Company's 2008 Annual Report to Shareholders is incorporated herein by reference.

Item 6. Selected Financial Data

The information set forth under "Five Year Financial Summary" which appears on page 39 of the Company's 2008 Annual Report to Shareholders is incorporated herein by reference. Such information should be read along with the Company's financial statements and the notes to those financial statements and with "Management's Discussion and Analysis of Financial Condition and Results of Operations" incorporated by reference elsewhere herein.

Item 7. Management's Discussion and Analysis of Financial Condition and Results of Operations

The information set forth under "Management's Discussion and Analysis" which appears on pages 11 through 18 of the Company's 2008 Annual Report to Shareholders is incorporated herein by reference.

Item 7A. Quantitative and Qualitative Disclosures About Market Risk

The Company did not hold any market risk sensitive instruments during the period covered by this report.

Item 8. Financial Statements and Supplementary Data

The financial statements, together with the report thereon of Grant Thornton LLP dated August 19, 2008, the report of management on internal control over financial reporting and the report of Grant Thornton LLP on internal control over financial reporting dated August 19, 2008, which appear on pages 19 through 38 of the Company's 2008 Annual Report to Shareholders, are incorporated herein by reference.

Our quarterly results of operations included under "Financial Summary-Quarterly Financial Data (Unaudited)" which appears on page 39 of the Company's 2008 Annual Report to Shareholders is incorporated herein by reference.

Item 9. Changes In and Disagreements with Accountants on Accounting and Financial Disclosure

None

Item 9A. Controls and Procedures

As of the end of the period covered by this report, the Company carried out an evaluation under the supervision and with the participation of the Company's management, including the Company's Chief Executive Officer and Chief Financial Officer, of the Company's disclosure controls and procedures (as defined in Rules 13a — 15(e) and 15d — 15(e) under the Securities Exchange Act of 1934, as amended). Based on this evaluation, the Company's Chief Executive Officer and Chief Financial Officer concluded that, as of the end of such period, the Company's disclosure controls and procedures were effective in recording, processing, summarizing and reporting, on a timely basis, information required to be disclosed by the Company in reports that the Company files with or submits to the Commission. It should be noted that in designing and evaluating the disclosure controls and procedures, management recognized that any controls and procedures, no matter how well designed and operated, can provide only reasonable assurance of achieving the desired control objectives, and management was necessarily required to apply its judgment in evaluating the cost-benefit relationship of possible controls and procedures. The Company has designed its disclosure controls and procedures to reach a level of reasonable assurance of achieving the desired control objectives and based on the evaluation described above, the Company's Chief Executive Officer and Chief Financial Officer concluded that the Company's disclosure controls and procedures were effective at reaching that level of reasonable assurance.

There was no change in the Company's internal control over financial reporting (as defined in Rules 13a-15(f) and 15d-15(f) under the Exchange Act) that occurred during the quarter ended June 29, 2008 that has materially affected, or is reasonably likely to materially affect, the Company's internal control over financial reporting.

The report of management required under this Item 9A is included on page 36 of the Company's 2008 Annual Report to Shareholders under the heading "Report on Management's Assessment of Internal Control over Financial Reporting" and is incorporated herein by reference.

The attestation report required under this Item 9A is included on page 37 of the Company's 2008 Annual Report to Shareholders under the heading "Report of Independent Registered Public Accounting Firm" and is incorporated herein by reference.

Item 9B. Other Information

Not applicable.

PART III

Item 10. Directors and Executive Officers and Corporate Governance

The information included in the Company's Proxy Statement, dated August 29, 2008, under "Proposal: Election of Directors," "Code of Business Ethics," "Audit Committee Financial Expert," "Executive Officers," "Section 16(a) Beneficial Ownership Reporting Compliance", and "Director Nominations" is incorporated herein by reference.

The Audit Committee of the Company's Board of Directors is an "audit committee" for purposes of Section 3(a)(58)(A) of the Securities Exchange Act of 1934. The members of the Audit Committee consist of four outside independent Directors, Michael J. Koss, Audit Committee Chairman, Robert Feitler, Frank J. Krejci and David R. Zimmer.

Item 11. Executive Compensation

The information included in the Company's Proxy Statement, dated August 29, 2008, under "Director Compensation" and "Executive Compensation" is incorporated herein by reference.

The information incorporated by reference from "Report of Compensation Committee" in the Company's Proxy Statement, dated August 29, 2008, shall not be deemed "Filed" for purposes of Section 18 of the Securities Exchange Act of 1934, nor shall it be deemed incorporated by reference in any filing under the Security Exchange Act of 1933, except as shall be expressly set forth by specific reference in such filing.

Item 12. Security Ownership of Certain Beneficial Owners and Management and Related Shareholder Matters

The information included in the Company's Proxy Statement, dated August 29, 2008, under "Security Ownership" is incorporated herein by reference.

Equity Compensation Plan Information

The following table summarizes share information, as of June 29, 2008, for the Company's Stock Incentive Plan.

Plan Category	Number of common shares to be issued upon exercise of outstanding options, warrants, and rights	exerc outstar	nted-average cise price of nding options, nts, and rights	Number of common shares available for future issuance under equity compensation plans
Equity compensation plans approved by shareholders	187,780	\$	58.74	380,463
Equity compensation plans not approved by shareholders			<u> </u>	
Total	187,780	\$	58.74	380,463

Item 13. Certain Relationships and Related Transactions and Director Independence

The information included in the Company's Proxy Statement, dated August 29, 2008, under "Executive Compensation," "Transactions With Related Persons" and "Director Independence" is incorporated herein by reference.

Item 14. Principal Accountant Fees and Services

The information included in the Company's Proxy Statement, dated August 29, 2008, under "Fees of Independent Registered Public Accounting Firm" is incorporated herein by reference.

PART IV

Item 15. Exhibits and Financial Statement Schedules

- (a) The following documents are filed as part of this report:
 - (1)(i) <u>Financial Statements</u> The following financial statements of the Company, included on pages 19 through 38 of the Company's 2008 Annual Report to Shareholders, are incorporated by reference in Item 8 of this Form 10-K annual report:

Reports of Independent Registered Public Accounting Firm

Consolidated Balance Sheets — as of June 29, 2008 and July 1, 2007

Consolidated Statements of Income — years ended June 29, 2008, July 1, 2007 and July 2, 2006

Consolidated Statements of Shareholders' Equity — years ended June 29, 2008, July 1, 2007 and July 2, 2006

Consolidated Statements of Cash Flows — years ended June 29, 2008, July 1, 2007 and July 2, 2006

Notes to Financial Statements

(2) Financial Statement Schedule

All schedules have been omitted because they are not applicable or are not required, or because the required information has been included in the Financial Statements or Notes thereto.

- (3) Exhibits. See "Exhibit Index" beginning on page 12.
- (b) Exhibits

See "Exhibit Index" and the exhibits attached hereto or previously filed as described on the "Exhibit Index" beginning on page 12.

(c) Financial Statement Schedules

Not required.

SIGNATURES

Pursuant to the requirements of Section 13 of the Securities Exchange Act of 1934, the Registrant has duly caused this report to be signed on its behalf by the undersigned thereunto duly authorized.

STRATTEC SECURITY CORPORATION

By: /s/ Harold M. Stratton II

Harold M. Stratton II

Chairman, President and Chief Executive Officer

Date: August 29, 2008

Pursuant to the requirement of the Securities Exchange Act of 1934, this report has been signed below by the following persons on behalf of the Registrant and in the capacities and on the dates indicated.

Signature	Title	Date
/s/ Harold M. Stratton II Harold M. Stratton II	Chairman, President, Chief Executive Officer, and Director (Principal Executive Officer)	August 29, 2008
/s/ Frank J. Krejci Frank J. Krejci	Director	August 19, 2008
/s/ Michael J. Koss Michael J. Koss	Director	August 19, 2008
/s/ Robert Feitler Robert Feitler	Director	August 19, 2008
/s/ David R. Zimmer David R. Zimmer	Director	August 19, 2008
/s/ Patrick J. Hansen Patrick J. Hansen	Senior Vice President, Chief Financial Officer, Secretary and Treasurer (Principal Financial and Accounting Officer)	August 29, 2008
	11	

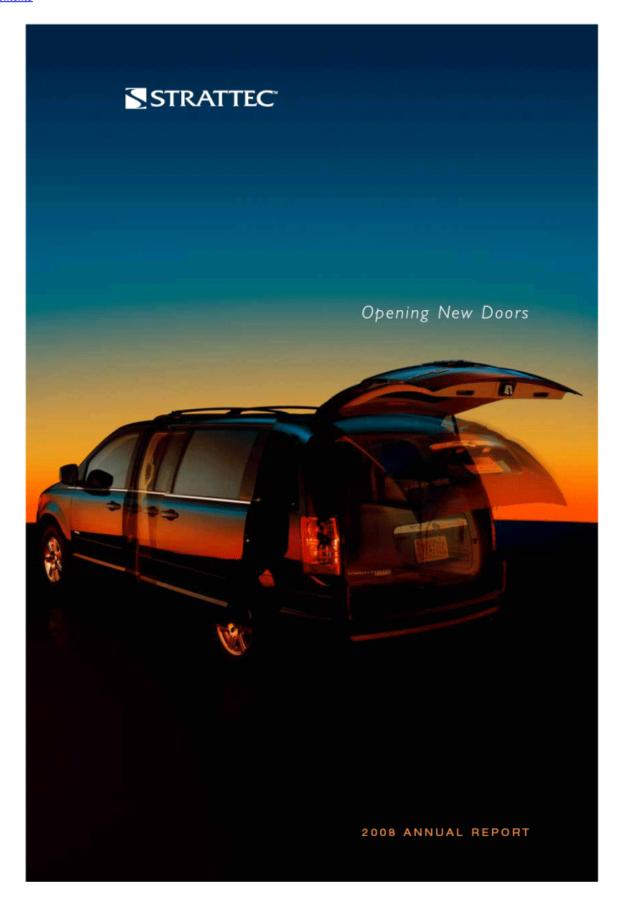
EXHIBIT INDEX TO ANNUAL REPORT ON FORM 10-K

TO 1 10 15		
Exhibit 3.1 (2)	Amended and Restated Articles of Incorporation of the Company	*
3.2 (9)	By-laws of the Company	*
4.1 (11)	Promissory Note dated November 1, 2007 by and between the Company and M&I Bank	*
10.1 (9) **	Amended STRATTEC SECURITY CORPORATION Stock Incentive Plan	*
10.2 (9) **	Form of Restricted Stock Grant Agreement	*
10.3 (3)(4)(5)(6)(7)(8)(12)**	Employment Agreements between the Company and the identified executive officers	*
10.4 (1)(3)(4)(5)(6)(7)(8)(12)**	Change In Control Agreements between the Company and the identified executive officers	*
10.5 (13) **	Amended STRATTEC SECURITY CORPORATION Economic Value Added Plan for Executive Officers and Senior Managers	*
10.6 (13) **	Amended STRATTEC SECURITY CORPORATION Economic Value Added Plan for Non-employee Members of the Board of Directors	*
10.7 (10) **	Amended STRATTEC SECURITY CORPORATION Supplemental Executive Retirement Plan	*
13	Annual Report to Shareholders for the year ended June 29, 2008	
21 (13)	Subsidiaries of the Company	*
23.1	Consent of Independent Registered Public Accounting Firm dated August 19, 2008	
31.1	Rule 13a-14(a) Certification for Harold M. Stratton II, Chairman and Chief Executive Officer	
31.2	Rule 13a-14(a) Certification for Patrick J. Hansen, Chief Financial Officer	
32 (14)	18 U.S.C. Section 1350 Certifications	


Previously filed

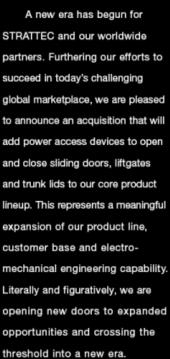
- (1) Incorporated by reference from Amendment No. 1 to the Form 10 filed on January 20, 1995.
- (2) Incorporated by reference from Amendment No. 2 to the Form 10 filed on February 6, 1995.
- (3) Incorporated by reference from the June 27, 1999 Form 10-K filed on September 17, 1999.
- (4) Incorporated by reference from the July 1, 2001 Form 10-K filed on September 4, 2001.
- (5) Incorporated by reference from the June 30, 2002 Form 10-K filed on August 28, 2002.
- (6) Incorporated by reference from the June 29, 2003 Form 10-K filed on August 28, 2003.
- (7) Incorporated by reference from the September 26, 2004 Form 10-Q filed on November 2, 2004.
- (8) Incorporated by reference from the March 27, 2005 Form 10-Q filed on April 29, 2005.
- (9) Incorporated by reference from the Form 8-K filed on October 7, 2005.
- (10) Incorporated by reference from the January 1, 2006 Form 10-Q filed on February 7, 2006.
- (11) Incorporated by reference from the September 30, 2007 Form 10-Q filed on November 6, 2007.
- (12) Incorporated by reference from the April 1, 2007 Form 10-Q filed on May 8, 2007.
- (13) Incorporated by reference from the July 1, 2007 Form 10-K filed on August 30, 2007.
- (14) This certification is not "filed" for purposes of Section 18 of the Securities Exchange Act of 1934, as amended, or incorporated by reference into any filing under the Securities Act of 1933, as amended, or the Securities Exchange Act of 1934, as amended.

^{**} Management contract or compensatory plan or arrangement



Opening New Doors





2008 ANNUAL REPORT



STRATTEC SECURITY CORPORATION designs, develops, manufactures and markets mechanical locks and keys, electronically enhanced locks and keys, steering column and instrument panel ignition lock housings, latches, door handles and related access control products for North American automotive customers, and for global automotive manufacturers through the VAST Alliance in which we participate with WITTE Automotive of Velbert, Germany and ADAC Automotive of Grand Rapids, Michigan. Our products are shipped to customer locations in the United States, Canada, Mexico, Europe, South America and China, and we provide full service and aftermarket support.

CONTENTS

LETTER TO THE SHAREHOLDERS	2
FINANCIAL HIGHLIGHTS	4
COMPANY DESCRIPTION	5
STRATTEC EQUIPPED VEHICLE LIST	10
MANAGEMENT'S DISCUSSION AND ANALYSIS	11
FINANCIAL STATEMENTS	19
REPORT OF MANAGEMENT	36
REPORTS OF INDEPENDENT REGISTERED PUBLIC ACCOUNTING FIRM	37
FINANCIAL SUMMARY	39
PERFORMANCE GRAPH	40
DIRECTORS / OFFICERS / SHAREHOLDERS' INFORMATION	41

PROSPECTIVE INFORMATION

A number of the matters and subject areas discussed in this Annual Report (see above "Contents" section) contain "forward-looking statements" within the meaning of the Private Securities Litigation Reform Act of 1995. These statements may be identified by the use of forward-looking words or phrases such as "anticipate," "believe," "would," "expect," "intend," "may," "planned," "potential," "should," "will" and "could." These include expected future financial results, product offerings, global expansion, liquidity needs, financing ability, planned capital expenditures, management's or the Company's expectations and beliefs, and similar matters discussed in the Letter to the Shareholders, Company's Management's Discussion and Analysis, etc. The discussions of such matters and subject areas are qualified by the inherent risks and uncertainties surrounding future expectations generally, and also may materially differ from the Company's actual future experience.

The Company's business, operations and financial performance are subject to certain risks and uncertainties, which could result in material differences in actual results from the Company's current expectations. These risks and uncertainties include, but are not limited to, general economic conditions, in particular relating to the automotive industry, customer demand for the Company's and its customer's products, competitive and technological developments, customer purchasing actions, foreign currency fluctuations, costs of operations and other matters described under "Risk Factors" in the Management's Discussion and Analysis section of this report.

Shareholders, potential investors and other readers are urged to consider these factors carefully in evaluating the forward-looking statements and are cautioned not to place undue reliance on such forward-looking statements. The forward-looking statements made herein are only made as of the date of this Annual Report and the Company undertakes no obligation to publicly update such forward-looking statements to reflect subsequent events or circumstances occurring after the date of this Annual Report.



LETTER TO THE SHAREHOLDERS

AUGUST, 2008

Fellow Shareholders:

Fiscal 2008 proved to be a very challenging year for our company. Our expectations for a good year were eroded each quarter with the persistently bad news emanating from our customer base in Detroit. While there were some positive developments for us, the year was dominated by the bad news from Detroit and its effects on our operating and financial performance.

The major elements of the bad news were: 1) The general decline of the US economy and credit crunch which kept many consumers from making vehicle purchases; 2) the significant escalation in the price of oil and the resultant run-up of gas prices to \$4-plus per gallon which caused a major shift in consumer preferences away from mid and full-size trucks and SUVs to smaller, more fuel-efficient vehicles; 3) a twelve week strike at a major supplier to General Motors starting in the latter portion of our third quarter and continuing through most of our fourth quarter which caused a reduction in production volumes across multiple vehicle lines at GM; and 4) severe cut-backs in production at all of our customers during our fourth quarter in response to the shifts in demand resulting from the first two elements. The combination of these four elements came together in a "perfect storm" in our fourth quarter, leading to our first quarterly loss since becoming STRATTEC in 1995.

The automotive industry is going through major changes, some of which are permanent, and some transient. Until there is more stability in the economy and the automotive sector in particular, we will be balancing near-term financial results with long-term strategic initiatives. Common wisdom would tell us that, given the instability, we should be making significant cost reductions in all areas of our business. However, we believe that given the current industry adversity, there are opportunities for a capable supplier with a strong financial base to gain future business. Consequently, we have elected not to reduce costs that we see as critical to strategically positioning ourselves for the future. Over the past few years we have been expanding our engineering capabilities outside our traditional lock and key capability. These additional engineering resources have primarily been focused on latch products and electrical/electronic capabilities to support all of our products. In addition, we have added program management personnel to help us bring new product programs online smoothly and efficiently. While minor adjustments to these resources will always be a possibility, it is our intent to maintain the momentum we have gained in developing new products and new customers.

The resources we have added over the last couple of years and other strategic initiatives we are pursuing have worked well for us, and this brings me to the positive developments that occurred during the year. For the second year in a row, we took over additional lock and key business from a competitor at General Motors. This was particularly important to us because most of this additional business is for passenger cars, thus helping us reduce our dependence on truck and SUV production. Unfortunately, due to market conditions the benefit of this additional business came late in our fiscal year, and had only a minor impact on 2008. We also secured the take-over of some ignition lock housing business from a competing supplier servicing Chrysler LLC. This business was not expected to have much of an impact on fiscal 2008, and although it too is late, it will be in production for most of fiscal 2009.

For 2010 and beyond, we were awarded a seat-back latch program for General Motors as a Tier 2 supplier, and we are actively negotiating several additional latch opportunities as a Tier 1 supplier. During the latter part of the year, substantive negotiations began with a





LETTER TO THE SHAREHOLDERS

Japanese OEM for lock set and ignition lock housing business. These negotiations are continuing as I write this letter and if successful, will represent our first business with a major Japanese OEM.

During the last half of the year, we were awarded business that will have us supply an electronic bladeless key as a Tier 2 supplier to a major electronics firm for a future Chrysler product. We designed the key (which resembles a remote entry fob) and the interface with the portion of the system that will be in the vehicle. This is significant for several reasons, not the least of which is that it regains some vehicle content that we lost on Chrysler vehicles using this type of bladeless system. It also reinforces our belief that we have a role in providing the electrical/mechanical interface required in electronic access control devices.

We made a commitment to expand our capacity in Mexico with the purchase of land in Juarez, a few miles from our existing owned facility. Before the end of the fiscal year, we broke ground for a new building on this land that will house STRATTEC Componentes Automotrices which currently operates out of a leased facility we will be vacating. This new building will allow us to also provide increased space for ADAC-STRATTEC de Mexico, which we expect to grow in volume over the next few years.

Finally, the big event of the year was our announcement on May 27th of our agreement to acquire, along with our Vehicle Access System Technologies LLC partners, the global Power Products business unit of Delphi Corporation. STRATTEC's portion of this transaction is the North American engineering and assembly operations. To do this, we are creating a new subsidiary of which we will own 80% and WITTE Automotive will own 20%. In addition to their minority interest in the North American portion of the Power Products business, WITTE will take over the European engineering and assembly operations. VAST LLC will take over the Asian operations, which include a sales and engineering liaison office in Korea primarily to support Hyundai/Kia, and an assembly line in China. We anticipate that the transaction with Delphi will be completed on or before December 31, 2008.

Power Products consists of power actuation devices to open and close sliding doors for vans and minivans, liftgates for SUVs and cross-over utility vehicles, and trunk lids for passenger cars. Included in this product portfolio are electronic control units to operate the power devices. This business provides us with new products, new customers and new growth potential, as well as some electronics experience; all things which fit quite well with our strategic intent to grow our access control product line. Please read the "Management's Discussion and Analysis" and "Notes to Financial Statements" sections of this report for additional information concerning this acquisition. The majority of the Power Products business is in North America, and we anticipate the new subsidiary will contribute up to \$45 million in revenue for fiscal 2009. We are very excited about this new business and the many things it brings to STRATTEC and our VAST partners.

Despite the ugliness of the current automotive business in North America, we have been working hard to keep moving the company in a positive direction. We believe we are positioning ourselves for a strong future, and that the progress to date has been positive. It is hard to predict just how or when the current situation will resolve, but we are confident that it will. And when it does, the companies which have taken this opportunity to position themselves properly will enjoy the benefits. I believe we are one of those companies.

Sincerely,

Harold M. Stratton II

Chairman, President and Chief Executive Officer



FINANCIAL HIGHLIGHTS

(IN MILLIONS)

	2008	2007	2006
Net Sales	\$159.6	\$167.7	\$181.2
Gross Profit	25.6	26.5	37.0
Income from Operations	1.6	6.3	13.4
Net Income	3.3	8.2	12.5
Total Assets	141.7	148.4	154.3
Total Debt	-	_	_
Shareholders' Equity	95.4	103.0	110.3

ECONOMIC VALUE ADDED (EVA®)

All U.S. associates and many of our Mexico-based salaried associates participate in incentive plans that are based upon our ability to add economic value to the enterprise. During 2008, our EVA® Plan was modified to include cash and cash equivalents as part of the Company's net capital employed in the business. The EVA® performance for 2008 was a negative \$6.3 million. We believe that EVA® represents STRATTEC's ultimate measure of performance and shareholder value.

Net Operating Profit After Cash-Basis Taxes		\$ 4.1
Average Net Capital Employed	\$104.1	
Capital Cost	<u>10%</u>	
·		10.4
Economic Value Added		\$ (6.3)

EVA® is not a traditional financial measurement under U.S. GAAP and may not be similar to EVA® calculations used by other companies. However, STRATTEC believes the reporting of EVA® provides investors with greater visibility of economic profit. The following is a reconciliation of the relevant GAAP financial measures to the non-GAAP measures used in the calculation of STRATTEC's EVA®.

Net Operating Profit After Cash-Basis Taxes:

2008 Net Income as Reported	\$3.3
Deferred Tax Provision	.9
Other	(.1
Net Operating Profit After	
Cash-Basis Taxes	\$4.1

Average Monthly Net Capital Employed:

Total Shareholders' Equity as Reported at June 29, 2008	\$ 95.4
Long-Term Liabilities	12.4
Prepaid Pension Obligations	(.7)
Long-Term Deferred Tax Asset	(6.9)
Other	(.3)
Net Capital Employed at June 29, 2008	\$ 99.9
Impact of 12 Month Average	4.2
Average Monthly Net Capital Employed	<u>\$104.1</u>

 EVA^{\circledR} is a registered trademark of Stern, Stewart & Co.





BASIC BUSINESS

STRATTEC SECURITY CORPORATION designs, develops, manufactures and markets mechanical locks and keys, electronically enhanced locks and keys, steering column and instrument panel ignition lock housings, latches, door handles and related access control products for North American automotive customers, and for global automotive manufacturers through the VAST Alliance in which we participate with WITTE Automotive of Velbert, Germany and ADAC Automotive of Grand Rapids, Michigan. Our products are shipped to customer locations in the United States, Canada, Mexico, Europe, South America and China, and we provide full service and aftermarket support.



HISTORY

STRATTEC formerly was a division of Briggs & Stratton Corporation. In 1995, STRATTEC was spun off from Briggs & Stratton through a tax-free distribution to the then-existing Briggs & Stratton shareholders and has since been an independent public company for thirteen years.

Our history in the automotive security business spans 100 years. STRATTEC has been the world's largest producer of automotive locks and keys since the late 1920s, and we currently maintain a dominant share of the North American markets for these products.

PRODUCTS



Our traditional products are locks and keys for cars and light trucks. A typical new car uses a set of two to three locks. A typical 3-way lockset contains a steering column/ignition lock, a driver's door lock and a rear compartment (trunk, hatch or liftgate) lock. Pickup trucks also use two to three locks, while sport utility vehicles and vans use three to five locks. Some vehicles have additional locks for consoles, storage compartments or folding rear seats. Pickup truck tailgate locks and spare tire locks are offered as options. Usually, two keys are provided with each vehicle lockset. Most of the vehicles we currently supply are using keys with sophisticated radio frequency identification technology for theft prevention. However, keys with remote entry devices integrated into a single unit have been added to our product line.



A relatively new and growing product line for us is ignition lock housings. These housings are the mating part for our ignition locks and typically are part of the steering column structure, although there are instrument panel-mounted

versions for certain vehicle applications. These housings are typically zinc or magnesium die castings and can include electronic components for theft deterrent systems.

We are also developing business for additional access control products, including trunk latches, liftgate latches, tailgate latches, hood latches, side door latches and related hardware for this product category. With a planned acquisition in 2009, we will be supplying power access devices for sliding side doors, liftgates and trunk lids. Through a joint venture formed with ADAC Automotive during fiscal 2007, we are also pursuing door handles and related vehicle access hardware.



MARKETS

We are a direct supplier to OEM auto and light truck manufacturers as well as other transportation-related manufacturers. For the 2008 model year, our lock and key products enjoyed a 43% market share in the North American automotive industry, supplying over 75% of General Motors' production, 50% of Ford's production and 100% of Chrysler's production. Our growing ignition lock housing business captured an estimated 22% share



in 2008. Our housings and OEM components are also sold to other "Tier 1" automotive suppliers and industrial manufacturers.

Direct sales to various OEMs represented approximately 71% of our total sales for fiscal 2008. The remainder of our revenue is received primarily through sales to the OEM service channels, the aftermarket and Tier 1 customers.



Sales to our major automotive customers, both OEM and Tier 1, are coordinated through direct sales personnel located in our Detroit-area office. Sales are also facilitated through daily interaction between our customer Program Managers and Application Engineers located in Detroit and product engineering departments. Sales to other OEM customers are accomplished through a combination of our own sales personnel located in Detroit and personnel in our Milwaukee headquarters office. STRATTEC's products are supported by an extensive staff of experienced lock, housing and latch engineers. This staff, which includes product design, quality and manufacturing engineers, is capable of providing complete design, development and testing services of new products for our customers. This staff also is available for customer problem solving, warranty analysis, and other activities that arise during a product's life cycle. Our customers receive after-sales support in the form of special field service kits, service manuals, and specific in-plant production repair programs.



The majority of our OEM products are sold in North America. While a modest amount of exporting is done to automotive assembly plants in Europe and South America, we are in the process of expanding our presence in these markets and elsewhere through our Vehicle Access Systems Technology (VAST) Alliance with WITTE-Automotive GmbH and ADAC Automotive, which is described in more detail on page 8.

OEM service and replacement parts are sold to the OEM's own service operations. In addition, we distribute our components and security products to the automotive aftermarket through approximately 50 authorized wholesale distributors, as well as other marketers and users of component parts, including export customers. Increasingly, our products find their way into the retail channel, specifically the hardware store channel. Our ability to provide a full line of keys to that channel has been accomplished through the introduction of the STRATTEC "XL" key line. This extension to our line includes keys that we currently do not supply on an OE basis, including keys for Toyota, Honda and other popular domestic and import vehicles. This extended line of keys enable automotive repair specialists to satisfy consumer needs for repair or replacement parts. Our aftermarket activities are serviced through a warehousing operation integral to our Milwaukee headquarters and manufacturing facility.

CUSTOMER FOCUS

To bring the proper focus to the relationships with our major customers, we have seven customer-focused teams, each with a Director of Sales, a Product Business Manager, one or two Engineering Program Managers and Customer Application Engineers. In addition to customer teams for General Motors, Ford and Chrysler, we currently have teams for New Domestic Vehicle Manufacturers, Driver Control/Ignition Lock Housing customers, Tiered Products, and for Service

and Aftermarket customers. In 2009, we will add a team for Power Access Products.

Each Sales Director is responsible for the overall relationship between STRATTEC and a specific customer group. Engineering Program Managers report to their respective teams and are responsible for coordinating engineering resources and managing new product programs for their customers.

To serve our customers' product needs, STRATTEC's engineering resources are organized





by product type. We currently have four product groups: Locks and Keys, Latches, Driver Control/Ignition Lock Housings and Electrical. Assuming completion of the Delphi Power Products acquisition described in this Annual Report, in 2009 we will be adding Power Access Devices, including electronic control module capability. Each group has an Engineering Manager and a complement of skilled engineers who design and develop products for specific applications. In doing this, each engineering group works closely with the Product Business Managers, team Engineering Program Managers, sales personnel and application engineers.



Underlying this organization is a formalized product development process to identify and meet customer needs in the shortest possible time. By following this streamlined development system, we shorten product lead times, tighten our response to market changes and provide our customers with the optimum value solution to their security/access control requirements. STRATTEC is also ISO/TS 16949 and ISO 14001 certified. This means we embrace the philosophy that quality should exist not only in the finished product, but in every step of our processes as well.




OPERATIONS

A significant number of the components that go into our products are manufactured at our main facility and headquarters in Milwaukee, Wisconsin. This facility produces zinc die cast components, stampings and key blanks. Key finishing takes place at STRATTEC Componentes Automotrices in Juarez, Mexico along with assembly activities for ADAC-STRATTEC de Mexico. The majority of our assembly operations take place at STRATTEC de Mexico, also located in Juarez. Warehousing and distribution of aftermarket product is accomplished at the Milwaukee facility.

ADVANCED DEVELOPMENT

Research and development activities are centered around a dedicated research engineering staff we call our Advanced Development Group. This group has the responsibility for developing future products and processes that will keep us in the forefront of the markets we serve. Projects we are pursuing focus on electronic and mechanical access control products, modularization of related access/security control components and new manufacturing processes to reduce costs for ourselves and our customers. Once our Advanced Development Group establishes a proof-of-concept product utilizing new technology, further product development shifts to our engineering groups for commercialization and product applications.







VAST ALLIANCE

In fiscal 2001, we entered into a formal Alliance with WITTE-Velbert GmbH, an automotive supplier based in Germany, which designs, develops, manufactures and markets automotive access control products for European-based customers. This Alliance consisted of two initiatives. The first was a cross licensing agreement which allowed STRATTEC to manufacture and market WITTE's core products in North America, and WITTE to manufacture and market STRATTEC's core products in Europe. The second initiative was a 50-50 joint venture to invest in operations with local partners in strategic markets outside of Europe and North America.

In February of 2006, we announced the expansion of the Alliance and related joint venture with the addition of ADAC Plastics, Inc. ADAC, of Grand Rapids, Michigan adds North American expertise in door handles, a part of WITTE's core product line that STRATTEC did not support, and an expertise in color-matched painting of these components which we believe is unique in the world.

With the expansion of the Alliance, we now have a full range of access control related products available on a global basis to support customer programs. To identify this powerful combination of independent companies focused on working together, we renamed the joint venture Vehicle Access Systems Technology LLC, and the Alliance is now called the VAST Alliance. WITTE is now called WITTE Automotive, and ADAC is now doing business as ADAC Automotive. We have adopted a common graphic image in which we share a logo mark and colors, and a specific logo for the Alliance itself to be used on the partners' printed and electronic presentation materials. Our VAST LLC partners in China and Brazil adopted the name and image change so that VAST now truly has a global brand awareness.





ADAC-STRATTEC de MEXICO

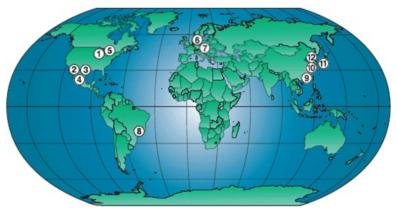
During fiscal 2007, we formed a joint venture with ADAC Automotive called ADAC-STRATTEC LLC including a wholly owned Mexican subsidiary ADAC-STRATTEC de MEXICO (ASdM). The purpose of this joint venture is to produce certain ADAC and STRATTEC products utilizing ADAC's plastic molding expertise and STRATTEC's assembly capability. ASdM currently operates out of defined space in our STRATTEC Componentes Automotrices facility in Juarez, Mexico. Initial products from this joint venture include door handle components and

exterior trim components for customers producing in Mexico. Financial results for this JV are consolidated into STRATTEC's financial statements. As a start-up operation, ASdM had a minimal financial impact on STRATTEC's fiscal 2007 and 2008 operating results. However, beginning in our fiscal 2009, we expect there will be growing activity in this joint venture.

SEASONAL NATURE OF THE BUSINESS

The manufacturing of components used in automobiles is driven by the normal peaks and valleys associated with the automotive industry. Typically, the months of July and August are relatively slow as summer vacation shutdowns and model year changeovers occur at the automotive assembly plants. September volumes increase rapidly as the new model year begins. This volume strength continues through October and into early November. As the holiday and winter seasons approach, the demand for automobiles slows as does production. March usually brings a major sales and production increase, which then continues through most of June. This results in our first fiscal quarter (ending in September) sales and operating results typically being our weakest, with the remaining quarters being more consistent.

GLOBAL PRESENCE



- 1. STRATTEC Milwaukee, Wisconsin1
- 2. STRATTEC de Mexico Juarez, Mexico1
- 3. STRATTEC Componentes Automotrices Juarez, Mexico1
- 4. ADAC-STRATTEC de Mexico Juarez, Mexico
- 5. ADAC Automotive Grand Rapids and Muskegan, Michigan¹
- 6. WITTE Automotive Velbert, Germany1
- 7. WITTE Automotive Nejdek, Czech Republic1
- 8. VAST do Brasil Sao Paulo, Brazil 2
- 9. VAST Fuzhou Fuzhou, China 2
- 10. VAST Great Shanghai Co. Shanghai, China 2
- 11. VAST Japan Tokyo, Japan (Branch Office) 2
- 12. VAST Korea Anyang, Korea (Branch Office) 2
- 1 Members of the VAST Alliance. 2 Units of VAST LLC joint venture.

ECONOMIC VALUE COMMITMENT

The underlying philosophy of our business, and the means by which we measure our performance, is Economic Value Added (EVA®). Simply stated, economic value is created when our business enterprise yields a return greater than the cost of capital we and our shareholders have invested in STRATTEC. The amount by which our return exceeds the cost of our capital is EVA®. In line with this philosophy, EVA® bonus plans are in effect for all our U.S. associates, outside directors and many of our Mexico-based salaried associates as an incentive to help positively drive the business.

STRATTEC's significant market presence is the result of a 100-year commitment to creating quality products and systems that are responsive to changing needs. As technologies advance and markets grow, STRATTEC retains that commitment to meeting and exceeding the expectations of our customers, and providing economic value to our shareholders.

VEHICLE LIST 2009 VEHICLES We are proud to be associated with many of the quality vehicles produced in North America and elsewhere. The following model year 2009 cars and light trucks are equipped with STRATTEC products. CARS AND CAR BASED UTILITY VEHICLES **Buick Allure** Chrysler PT Cruiser Jeep Compass Chrysler Sebring Jeep Patriot Dodge Avenger Lincoln MKS Dodge Caliber Lincoln Town Car Dodge Challenger Mercury Grand Marquis **Buick Lucerne** Dodge Charger Mercury Sable Dodge Journey Opel GT (Europe only) Cadillac CTS Cadillac DTS Pontiac G5 Dodge Viper Cadillac SRX Ford Crown Victoria Pontiac G6 Pontiac G8 Chevrolet Cobalt Ford Mustang Chevrolet Equinox Ford Taurus Pontiac Solstice Chevrolet Corvette Ford Taurus X Pontiac Torrent Chevrolet HHR **GMC Acadia** Saturn Aura Chevrolet Impala Saturn Outlook Holden Commodore Chevrolet Malibu (Australia only) Saturn Sky Report Chevrolet Traverse Honda Civic Suzuki XL7 Chrysler 300/300C Hyundai Veracruz Annual LIGHT TRUCKS, VANS AND SPORT UTILITY VEHICLES Cadillac Escalade Dodge Ram Pickup Hyundai Entourage TTEC Cadillac Escalade ESV Ford Expedition Jeep Commander Cadillac Escalade EXT Ford Expedition EL Jeep Grand Cherokee Chevrolet Avalanche Ford Explorer Jeep Liberty Chevrolet Express Van Ford Explorer Sport Trac Jeep Wrangler/Wrangler Chevrolet Silverado Pickup Ford F-Series Pickup Unlimited Chevrolet Suburban Chevrolet Tahoe Chevrolet Trailblazer Ford F-Series Supercrew Kia Sedona Ford F-Series Super Duty Lincoln Navigator Ford Ranger Pickup Lincoln Navigator L MC Envoy Mazda B-Series Pickup Chrysler Aspen Chrysler Town & Country GMC Savana Mercury Mountaineer GMC Sierra Pickup Dodge Grand Caravan Nissan Titan **GMC Yukon** Dodge Dakota Pickup Saab 9-7X GMC Yukon XI Dodge Durango Volkswagen Routan Dodge Nitro Hummer H2

11

2008 STRATTEC Annual Report

MANAGEMENT'S DISCUSSION AND ANALYSIS

The following Discussion and Analysis should be read in conjunction with STRATTEC SECURITY CORPORATION's Financial Statements and Notes thereto. Unless otherwise indicated, all references to years or quarters refer to fiscal years or fiscal quarters.

RESULTS OF OPERATIONS

2008 Compared to 2007

Net sales were \$159.6 million in 2008 compared to \$167.7 million in 2007. The lower sales primarily resulted from a 12-week strike against a major supplier to General Motors Corporation and a dramatic shift in vehicle demand by consumers. The strike, which occurred over the last four weeks of our third quarter and eight weeks of our fourth quarter, affected General Motors' production, resulting in the temporary closure of several vehicle plants we supply. These are normally high-volume production plants. Most of these plants have been producing large pickup trucks and SUVs. During our fourth quarter gasoline prices reached and then exceeded \$4.00 per gallon, significantly accelerating a shift in consumer preferences away from large vehicles. The resulting glut of large vehicles at retail outlets has caused all of our major customers to re-align their production schedules and mix, emphasizing smaller vehicles. The volume of vehicles produced by our customers during this re-alignment has declined, resulting in lower sales and production. While the effect of the strike was a one-time event, we believe the re-alignment of production to reflect changing consumer preferences is a long-term issue. With this outlook for the industry, and overall weakness in the US economy, we expect to experience reduced sales levels and operating results for our traditional business over the next fiscal year.

Sales to our largest customers overall decreased in 2008 as compared to 2007. Sales to General Motors increased to \$45.0 million in the current year from \$35.7 million in the prior year. The increase was due to higher product content on certain General Motors' vehicles, the takeover of certain passenger car lockset production from another supplier and price adjustments received to partially recover raw material cost increases, which we experienced last year. These increases were partially offset by production reductions as a direct result of a strike called by the UAW against a major General Motors supplier and lower vehicle production volumes for trucks and SUVs. Sales to Ford Motor Company were \$19.4 million during 2008 compared to \$21.0 million during 2007 due to lower Ford vehicle production volumes. Sales to Chrysler LLC decreased to \$40.2 million during the current year from \$58.1 million during the prior year due to a combination of reduced component content in the products we supply and lower vehicle production volumes. Sales to Delphi Corporation were \$14.9 million during 2008 compared to \$18.4 million during 2007. This decrease was primarily due to reduced component content and lower production volumes, somewhat offset by price adjustments received to partially recover raw material cost increases experienced last year. The impact of the above mentioned strike reduced sales to General Motors and Delphi Corporation by approximately \$3.5 million in our current year. Sales of ignition lock housings to other Tier 1 suppliers increased \$4.3 million in the current year compared to the prior year. Sales related to our joint venture with ADAC Automotive totaled \$5.2 million in the current year, which includes \$3.3 million of sales to our largest customers discussed above. This joint venture was not in full operation during all of 2007.

Gross profit as a percentage of net sales was 16.0 percent in the current year compared to 15.8 percent in the prior year. The gross profit margin was favorably impacted by lower purchased raw material costs for zinc, cost reductions resulting from the move of our service product assembly operation from our Milwaukee, Wisconsin facility to our Juarez, Mexico facilities and price increases received from some of our customers to recover the higher purchased raw material costs we experienced last year as discussed above in connection with our net sales. In addition, the prior year included a charge for severance and separation costs related to the service product assembly operation move which reduced the gross profit margin by \$366,000. The move of the service product assembly operation took place in January 2007. The overall increase in the gross profit margin was mostly offset by reductions in our customers' vehicle production volumes during the last six months of 2008 which lowered overhead absorption of our manufacturing costs. In addition, the current year included a lump sum bonus totaling \$243,000 paid to our Milwaukee represented hourly workers resulting from a new four-year labor contract ratified on June 22, 2008 as well as the disposal of a customer specific fixed asset resulting in a fixed asset disposal loss of \$382,000. The average zinc price paid per pound decreased to \$1.53 in the current year from \$1.77 in the prior year. During the current year, we used approximately 7.7 million pounds of zinc. This resulted in decreased zinc costs of approximately \$1.8 million in the current year compared to the prior year.



MANAGEMENT'S DISCUSSION AND ANALYSIS

Engineering, selling and administrative expenses were \$24.0 million in 2008 compared to \$20.2 million in 2007. The increased expense was attributed to hiring additional engineers to support new product development and new customer programs that are currently under launch.

Income from operations decreased to \$1.6 million in 2008 from \$6.3 million in 2007. This decrease was primarily the result of reductions in our net sales and increases in our operating expenses as discussed above.

Other income, net, decreased \$485,000 to \$230,000 in 2008. The reduction was primarily due to a loss of \$174,000 related to our Rabbi Trust during 2008 compared to a gain of \$450,000 in 2007. The Rabbi Trust funds our supplemental executive retirement plan. In addition, the gain generated from our joint ventures increased to \$561,000 during 2008 from \$394,000 during 2007.

Our effective tax rate in both the current year and prior year was not our normal effective income tax rate of 37.0 percent. Our effective income tax rate for 2008 was 27.3 percent compared to 23.6 percent in 2007. The 2008 provision included a favorable tax adjustment primarily related to Mexican tax benefits allowed for our Mexican subsidiaries. The favorable adjustment totaled \$573,000. In addition, reduced 2008 earnings resulted in a larger percentage of our consolidated taxable income being taxed in Mexico, which has a lower effective rate as compared to the US rate. The 2007 provision included a state refund claim recovery and a favorable tax adjustment primarily related to foreign tax adjustments. The claim recovery, net of the Federal income tax impact, was \$329,000. The favorable tax adjustment totaled \$1.1 million.

RESULTS OF OPERATIONS

2007 Compared to 2006

Net sales were \$167.7 million in 2007 compared to \$181.2 million in 2006. Sales to our largest customers overall declined in 2007 as compared to 2006. Sales to Chrysler LLC were essentially flat between years at \$58.1 million in 2007 compared to \$58.6 million in 2006. Sales to General Motors Corporation were \$35.7 million in 2007 compared to \$32.9 million in 2006 due to a combination of higher product content on certain General Motors vehicles, takeover of certain passenger car lockset production from another supplier and price adjustments received to partially recover raw material cost increases. Sales to Ford Motor Company were \$21.0 million in 2007 compared to \$27.3 million in 2006 due to preprogrammed price reductions and lower Ford vehicle production volumes. Sales to Delphi Corporation were \$18.4 million in 2007 compared to \$26.7 million in 2006 due primarily to lower levels of production and lower component content. This was partially offset by price adjustments received to partially recover raw material cost increases. Sales to Mitsubishi Motor Manufacturing of America, Inc. were \$1.9 million in 2007 compared to \$5.4 million in 2006 due to the previously announced phase-out of this customer relationship. The impact of the reduction in sales to our largest customers was partially offset by increased sales to our industrial and aftermarket customers. The sales increase to our industrial and aftermarket customers was primarily due to increased volumes and price adjustments received from some of these customers to partially recover raw material cost increases.

Gross profit as a percentage of net sales was 15.8 percent in 2007 compared to 20.4 percent in 2006. The lower profitability in 2007 was primarily the result of higher purchased raw material costs for zinc and brass, the primary raw materials used in our business. The 2006 gross margin also included a \$580,000 customer reimbursement received and recorded in 2006 relating to production capacity constraint issues expensed during 2005. The 2007 gross profit impact of the increased zinc and brass costs was partially offset by price adjustments received from some of our customers to recover a portion of the material cost increases as discussed above in connection with our net sales. In addition, cost reduction activities, including the move of our service products assembly operation from our Milwaukee, Wisconsin facility to our Juarez, Mexico facilities, further reduced the impact of the 2007 increased raw material costs. The increased raw material costs and the related price adjustments from our customers reduced gross margins by approximately 3.3 percent in 2007 as compared to 2006. The average zinc price paid per pound increased to \$1.77 in 2007 from \$1.01 in 2006. During 2007, we used approximately 8.3 million pounds of zinc. This resulted in increased zinc costs of approximately \$6.3 million in 2007 over 2006. The average brass price paid per pound increased to \$3.74 in 2007 from \$2.81 in 2006. During 2007, we used approximately 1.3 million pounds of brass. This resulted in increased brass costs of approximately \$1.2 million in 2007 over 2006. Total price adjustments received from some of our customers to partially cover these cost increases, which are reflected in our net

2008 STRATTEC Annual Report

MANAGEMENT'S DISCUSSION AND ANALYSIS

sales, totaled approximately \$2.5 million in 2007.

Engineering, selling and administrative expenses were \$20.2 million in 2007, compared to \$22.1 million in 2006. This reduction was primarily the result of reduced spending in new product development, reduced benefit costs primarily related to the actuarially calculated pension expense and reduced bonus expense, and reduced stock-based compensation expense resulting from previously issued stock options becoming fully vested. No additional stock options were issued during fiscal 2007.

The provision for bad debts of \$1.6 million in 2006 reflects a write-off of uncollectible pre-petition Chapter 11 accounts receivable due from Delphi Corporation. During 2006, approximately \$3.4 million of pre-petition Chapter 11 accounts receivable due from Delphi Corporation were sold to a third party for \$1.8 million.

Income from operations decreased to \$6.3 million in 2007 from \$13.4 million in 2006. This decrease was primarily the result of reductions in our net sales and gross profit margins as discussed above.

Other income, net, decreased to \$715,000 in 2007 from \$960,000 in 2006. The decrease was primarily due to a decrease in transaction gains related to foreign currency transactions entered into by our Mexican subsidiaries.

Our effective income tax rate for 2007 was 23.6 percent compared to 26.1 percent in 2006. The 2007 provision included a state refund claim recovery and a favorable tax adjustment primarily related to foreign tax adjustments. The claim recovery, net of the Federal income tax impact, was \$329,000. The favorable tax adjustment totaled \$1.1 million. The 2006 income tax provision included a state refund claim recovery and a favorable state income tax adjustment. The 2006 claim recovery and tax adjustment, net of the Federal income tax impact, was approximately \$1.2 million. The 2006 income tax provision also includes a favorable foreign tax adjustment related to the operation of our Mexican subsidiaries of \$664,000.

LIQUIDITY AND CAPITAL RESOURCES

Cash flow generated from operating activities was \$3.8 million in 2008 compared to \$9.8 million in 2007. The change in cash flow generated from operating activities was mostly impacted by overall financial results, an increase in LIFO inventory balances during the current year compared to a reduction during 2007 and pension contributions. Net income adjusted for non-cash items such as depreciation and stock-based compensation expense decreased \$3.3 million between years. Inventory balances increased \$3.1 million during 2008 compared to a decrease of \$2.2 million during 2007. The current year increase was due to the industry slowdown and to the new operation of ADAC-STRATTEC LLC. The 2007 decrease in inventory balances was the result of a concentrated effort to manage inventories at lower levels. Pension contributions to our qualified plan totaled \$5.0 million in 2008 compared to \$7.0 million in 2007.

Our accounts receivable balance decreased \$3.4 million in 2008 and decreased \$1.4 million in 2007. The 2008 decrease was primarily due to the sales decrease experienced in 2008. The 2007 decrease was primarily due to a reduction in outstanding customer tooling billings.

Our prepaid pension obligations relate to our qualified pension plan. The balance decreased \$3.6 million during 2008 and decreased \$6.0 million during 2007. The reductions are the result of the net impact of pension contributions, the actuarially calculated pension expense for each year and the impact of the recognition of the funded status of the plan. The pre-tax funded status adjustment reduced our prepaid pension obligations by \$7.8 million at June 29, 2008 and by \$11.7 million at July 1, 2007.

Capital expenditures were \$10.9 million in 2008 compared to \$5.7 million in 2007. Expenditures were primarily in support of requirements for new product programs, the upgrade and replacement of existing equipment and the construction of a new building in Juarez, Mexico to replace our existing leased facility.

Our Board of Directors has authorized a stock repurchase program to buy back outstanding shares of our common stock. Shares authorized for repurchase under the program totaled 3,639,395 at June 29, 2008. On August 19, 2008 our Board of Directors authorized an additional 200,000 shares for repurchase under the program. Over the life of the repurchase program through June 29, 2008, a total of 3,461,333 shares have been repurchased at a cost of approximately \$130.2 million. Subsequent to June 29, 2008, an additional 172,500 shares were repurchased at a cost of approximately \$5.7 million. Additional repurchases may occur from time to time and are expected to continue to be funded by cash flow from operations and current cash balances.

We have a \$50.0 million unsecured line of credit (the "Line of Credit"), which expires



MANAGEMENT'S DISCUSSION AND ANALYSIS

October 31, 2008. There were no outstanding borrowings under the Line of Credit at June 29, 2008 or at July 1, 2007. Interest on borrowings under the Line of Credit are at varying rates based on the London Interbank Offering Rate or the bank's prime rate. We believe the Line of Credit is adequate, along with cash flow from operations, to meet our anticipated capital expenditure, working capital and operating expenditure requirements.

Over the past two years, we have been impacted by rising health care costs, which have increased our cost of employee medical coverage. We have also been impacted by increases in the market price of zinc, brass and magnesium and inflation in Mexico, which impacts the U.S. dollar costs of our Mexican operations. We do not hedge against our Mexican peso exposure.

CONTRACTUAL OBLIGATIONS

Contractual obligations are as follows as of June 29, 2008 (thousands of dollars):

Contractual Obligation	Payments Due By Period				
	Less Than				More Than
	Total	1 Year	1-3 Years	3-5 Years	5 Years
Operating Leases	\$ 1,621	\$ 478	\$ 554	\$383	\$206
Capital Purchase Obligations	5,422	5,422	_	_	_
Other Purchase Obligations	11,900	10,090	1,810	_	_
Pension and Postretirement					
Obligations (a)	4,182	4,182			
Total	\$23,125	\$20,172	\$2,364	\$383	\$206

(a) As disclosed in our Notes to Financial Statements, estimated cash funding related to our pension and postretirement benefit plans totals \$4.2 million in 2009. Because the timing of funding related to these plans beyond 2009 is uncertain, and is dependent on future movements in interest rates and investment returns, changes in laws and regulations, and other variables, pension and postretirement outflows beyond 2009 have not been included in the table above.

Liabilities recognized for uncertain tax benefits of \$1.2 million are not presented in the table above due to uncertainty as to amounts and timing regarding future payments.

JOINT VENTURES

We participate in certain Alliance Agreements with WITTE Automotive ("WITTE") and ADAC Automotive ("ADAC"). WITTE, of Velbert, Germany, is a privately held automotive supplier. WITTE designs, manufactures and markets components including locks and keys, hood latches, rear compartment latches, seat back latches, door handles and specialty fasteners. WITTE's primary market for these products has been Europe. ADAC, of Grand Rapids, Michigan, is a privately held automotive supplier and manufactures engineered products, including door handles and other automotive trim parts, utilizing plastic injection molding, automated painting and various assembly processes.

The Alliance provides a set of cross-licensing agreements for the manufacture, distribution and sale of WITTE products by STRATTEC and ADAC in North America, and the manufacture, distribution and sale of STRATTEC and ADAC products by WITTE in Europe. Additionally, a joint venture company, Vehicle Access Systems Technology LLC ("VAST LLC"), in which WITTE, STRATTEC and ADAC each hold a one-third interest, exists to seek opportunities to manufacture and sell the companies' products in areas of the world outside of North America and Europe.

VAST LLC participates in joint ventures in Brazil and China. VAST do Brasil, a joint venture between VAST LLC and Ifer do Brasil Ltda., was formed to service customers in South America. VAST Fuzhou and VAST Great Shanghai, joint ventures between VAST LLC, Fortitude Corporation and a unit of Elitech Technology Co. Ltd. of Taiwan, are the base of operations to service our automotive customers in the Asian market.

The VAST investments are accounted for using the equity method of accounting. The activities related to the VAST joint ventures resulted in a gain of approximately \$561,000 in 2008 and \$394,000 in 2007. A capital contribution of \$100,000 was made to the VAST LLC joint venture in 2007 primarily in support of general operating expenses. No capital contributions were made in 2008.

In 2007, we entered into a joint venture with ADAC, in which STRATTEC holds a 50.1 percent interest and ADAC holds a 49.9 percent interest. The joint venture was created to establish injection molding and door handle assembly operations in Mexico. ADAC-STRATTEC LLC, a Delaware limited liability company, was formed on October 27, 2006. An additional Mexican entity, ADAC-STRATTEC de Mexico, which is wholly owned by ADAC-STRATTEC LLC, was formed on February 21, 2007. ADAC-STRATTEC de Mexico production activities began in July 2007. ADAC-STRATTEC LLC's financial results are consolidated with the financial results of STRATTEC and resulted in increased net income to STRATTEC of \$26,000 in 2008 and reduced

15

MANAGEMENT'S DISCUSSION AND ANALYSIS

net income of \$75,000 in 2007.

In combination with WITTE and VAST LLC, we have reached a definitive agreement to acquire certain assets, primarily equipment and inventory, and assume certain employee liabilities of Delphi Corporation's Power Products business for \$7.8 million, subject to closing agreements. SRATTEC will acquire the North American portion of Delphi's Power Products business. WITTE will participate in the North American portion as a minority investor. WITTE will acquire the European portion and VAST LLC will acquire the Asian portion. The transaction is subject to both customary and other closing conditions relating to Delphi's bankruptcy court proceedings. We expect to complete the transaction before the end of calendar year 2008.

Delphi's Power Products business designs, develops, tests, manufactures, markets and sells power systems to operate vehicle sliding doors, and rear compartment access points such as liftgates and trunk lids. In addition, the product line includes power cinching latches and power cinching strikers used in these systems. Current customers for these products supplied from North America include Chrysler LLC, Hyundai/Kia Motor Company, General Motors Corporation and Ford Motor Company.

RECENTLY ISSUED ACCOUNTING STANDARDS

In December 2007, the Financial Accounting Standards Board (FASB) issued Statement of Financial Accounting Standards (SFAS) No. 160, "Noncontrolling Interests in Consolidated Financial Statements – an amendment to ARB No. 51." SFAS No. 160 establishes accounting and reporting standards that require the ownership interest in subsidiaries held by parties other than the parent be clearly identified and presented in the consolidated balance sheets within equity, but separate from the parent's equity, the amount of consolidated net income attributable to the parent and the noncontrolling interest be clearly identified and presented on the face of the consolidated statements of income, and changes in a parent's ownership interest while the parent retains its controlling financial interest in its subsidiary be accounted for consistently. This statement is effective for fiscal years beginning after December 15, 2008 and will be effective for us beginning in fiscal 2010. We do not expect the new standard to have a material impact on our financial position or results of operations.

In December 2007, the FASB issued SFAS No. 141(R), "Business Combinations." SFAS No. 141(R) retains the underlying concepts of SFAS No. 141 in that all business combinations are required to be accounted for at fair value under the acquisition method of accounting, but SFAS No. 141(R) changed the method of applying the acquisition method in a number of aspects. SFAS No. 141(R) will require that (1) for all business combinations, the acquirer records all assets and liabilities of the acquired business, including goodwill, generally at their fair values; (2) certain contingent assets and liabilities acquired be recognized at their fair value on the acquisition date; (3) contingent consideration be recognized at its fair value on the acquisition date and, for certain arrangements, changes in fair value will be recognized in earnings when settled; (4) acquisition related transaction and restructuring costs be expensed rather than treated as part of the cost of the acquisition and included in the amount recorded for assets acquired; (5) in step acquisitions, previous equity interests in an acquiree held prior to obtaining control be remeasured to their acquisition date fair values, with any gain or loss recognized in earnings; and (6) when making adjustments to finalize initial accounting, companies revise any previously issued post-acquisition financial information in future financial statements to reflect any adjustments as if they had been recorded on the acquisition date. SFAS No. 141(R) is effective on a prospective basis for all business combinations for which the acquisition date is on or after the beginning of the first annual period subsequent to December 15, 2008, with the exception of the accounting for valuation allowances on deferred taxes and acquired tax contingencies. SFAS No. 141(R) amends SFAS No. 109 such that the adjustments made to valuation allowances on deferred taxes and acquired tax contingencies associated with acquisitions that closed prior to the effective date of this statement should also apply the provisions of SFAS No. 141(R). This standard will be applied to all future business combinations in accordance with the effective dates.

CRITICAL ACCOUNTING POLICIES

We believe the following represents our critical accounting policies:

Pension and Postretirement Health Benefits – Pension and postretirement health obligations and costs are developed from actuarial valuations. The determination of the obligation and expense for pension and postretirement health benefits is dependent on the selection of certain assumptions used by actuaries in calculating such amounts. Those assumptions are described in the Notes to Financial Statements and include, among others, the discount rate, expected long-term rate of return on plan assets, retirement age and rates of increase in compensation and health care costs. We evaluate and update all of the assumptions annually on June 30, the measurement date. Refer to Notes to Financial Statements for the impact of the pension and postretirement plans on the financial statements.

We determine the discount rate used to measure plan liabilities using prevailing market rates of a large population of high-quality, non-callable, corporate bonds currently available that, if the obligation was settled at the measurement date, would provide the necessary future cash



MANAGEMENT'S DISCUSSION AND ANALYSIS

flows to pay the benefit obligation when due. Using this methodology, we determined a discount rate of 7.13 percent to be appropriate as of June 30, 2008, which is an increase of .72 percentage points from the rate used at June 30, 2007. The impact of this change decreased our year-end 2008 projected pension benefit obligations by approximately \$6.5 million, the year-end 2008 accumulated pension benefit obligations by approximately \$5.7 million and the year-end 2008 accumulated postretirement obligation by approximately \$415,000. This change is also expected to decrease our 2009 pension expense by \$700,000 and postretirement expense by \$12,000.

As of June 30, 2008, we increased the assumed probability of early retirement for eligible associates with at least 30 years of service. The impact of this change increased our year-end 2008 projected pension benefit obligations by approximately \$2.2 million, the year-end 2008 accumulated pension benefit obligations by approximately \$2.8 million and the year-end 2008 accumulated postretirement obligation by approximately \$470,000. This change is also expected to increase our 2009 pension expense by \$370,000 and postretirement expense by \$120,000.

As of June 30, 2005, we converted to the RP (Retirement Plans) 2000 Mortality Table for calculating the year-end 2005 pension and postretirement obligations and 2006 expense. The impact of this change increased our 2006 pension expense by \$250,000 and postretirement expense by \$17,000. As of June 30, 2007, we converted to the RP 2000 Mortality Table projected to 2014 for annuitants and 2022 for non-annuitants for calculating the year-end 2007 pension and postretirement obligations. The impact of this change increased our year-end 2007 projected pension benefit obligations by \$2.4 million, the year-end 2007 accumulated pension benefit obligations by \$2.1 million and the year-end 2007 accumulated postretirement obligation by \$85,000. This change increased our 2008 pension expense by \$462,000 and postretirement expense by \$10,000.

A significant element in determining the pension expense in accordance with SFAS No. 87 and SFAS No. 158 is the expected return on plan assets. Our assumption for the expected return on plan assets is based on historical results for similar allocations among asset classes and was 8.5 percent for 2008 and will be reduced to 8.25 percent for 2009. This will reduce the expected return on plan assets by approximately \$200,000 in 2009. Refer to Notes to Financial Statements for additional information on how this rate was determined.

The difference between the expected return and actual return on plan assets is deferred and, under certain circumstances, amortized over future years of service. Therefore, the deferral of past asset gains and losses ultimately affects future pension expense. This is also the case with changes to actuarial assumptions. As of June 30, 2008, we had \$18.4 million of net unrecognized pension actuarial losses, which includes deferred asset losses of \$7.9 million. As of June 30, 2008, we had unrecognized postretirement actuarial losses of \$10.3 million. These amounts represent potential future pension and postretirement expenses that would be amortized over average future service periods. The average remaining service period is about 11 years for the pension plans and 13 years for the postretirement plan.

During fiscal years 2008, 2007 and 2006, we contributed \$5 million, \$7 million and \$6 million, respectively, to our qualified pension plan. Future pension contributions are expected to be \$2 to \$3 million annually depending on market conditions. We have evaluated the potential impact of the Pension Protection Act (the "Act"), which was passed into law on August 17, 2006, on future pension plan funding requirements based on current market conditions. The Act is not anticipated to have a material effect on our level of future funding requirements or on our liquidity and capital resources.

A significant element in determining the postretirement health expense in accordance with SFAS No. 106 is the health care cost trend rates. We develop these rates based on historical cost data, the near-term outlook and an assessment of likely long-term trends. Changes in the health care cost trend rate assumption will have a significant effect on the postretirement benefit amounts reported. Refer to Notes to Financial Statements for an analysis of the impact of a one percent change in the trend rate.

While we believe that the assumptions used are appropriate, significant differences in the actual experience or significant changes in the assumptions may materially affect our pension and postretirement health obligations and future expense.

Other Reserves – We have reserves such as an environmental reserve, an incurred but not reported claim reserve for self-insured health plans, a workers' compensation reserve, an allowance for doubtful accounts related to trade accounts receivable and a repair and maintenance supply parts reserve. These reserves require the use of estimates and judgment with regard to risk exposure, ultimate liability and net realizable value. We believe such reserves are estimated using consistent and appropriate methods. However, changes to the assumptions could materially affect the recorded reserves.

Stock-Based Compensation – We account for stock-based compensation in accordance with SFAS No. 123(R), "Share Based Payments." Under the fair value recognition provisions of this statement, share-based compensation cost is measured at the grant date based on the value of the award and is recognized as expense over the vesting period. Determining the fair value of share-based awards at the grant date requires judgment, including estimating future volatility of our stock, the amount of share-based awards that are expected to be forfeited and

2008 STRATTEC Annual Report

MANAGEMENT'S DISCUSSION AND ANALYSIS

the expected term of awards granted. We estimate the fair value of stock options granted using the Black-Scholes option valuation model. We amortize the fair value of all awards on a straight-line basis over the vesting periods. The expected term of awards granted represents the period of time they are expected to be outstanding. We determine the expected term based on historical experience with similar awards, giving consideration to the contractual terms and vesting schedules. We estimate the expected volatility of our common stock at the date of grant based on the historical volatility of our common stock. The volatility factor used in the Black-Scholes option valuation model is based on our historical stock prices over the most recent period commensurate with the estimated expected term of the award. We base the risk-free interest rate used in the Black-Scholes option valuation model on the implied yield currently available on U.S. Treasury zero-coupon issues with a remaining term commensurate with the expected term of the award. We use historical data to estimate pre-vesting option forfeitures. We record stock-based compensation only for those awards that are expected to vest. If actual results differ significantly from these estimates, stock-based compensation expense and our results of operations could be materially impacted.

RISK FACTORS

We understand we are subject to the following risk factors based on our operations and the nature of the automotive industry in which we operate:

Loss of Significant Customers, Vehicle Content, Vehicle Models and Market Share – Sales to General Motors Corporation, Ford Motor Company, Chrysler LLC and Delphi Corporation represent approximately 75 percent of our annual net sales. The contracts with these customers provide for supplying the customer's requirements for a particular model. The contracts do not specify a specific quantity of parts. The contracts typically cover the life of a model, which averages approximately four to five years. Components for certain customer models may also be "market tested" annually. Therefore, the loss of any one of these customers, the loss of a contract for a specific vehicle model, reduction in vehicle content, early cancellation of a specific vehicle model, technological changes or a significant reduction in demand for certain key models could occur, and if so, could have a material adverse effect on our existing and future revenues and net income.

Our major customers also have significant underfunded legacy liabilities related to pension and postretirement health care obligations. The future impact of these items along with a continuing loss in their North American automotive market share to the "New Domestic" automotive manufacturers (primarily the Japanese automotive manufacturers) may have a significant impact on our future sales and collectibility risks. For example, on October 8, 2005, Delphi Corporation filed for Chapter 11 bankruptcy protection. As a result, we wrote-off \$1.6 million of uncollectible pre-petition Chapter 11 accounts receivable due from Delphi Corporation. This directly reduced our pre-tax net income during fiscal 2006.

Cost Reduction – There is continuing pressure from our major customers to reduce the prices we charge for our products. This requires us to generate cost reductions, including reductions in the cost of components purchased from outside suppliers. If we are unable to generate sufficient production cost savings in the future to offset pre-programmed price reductions, our gross margin and profitability will be adversely affected.

Cyclicality and Seasonality in the Automotive Market – The automotive market is highly cyclical and is dependent on consumer spending and to a certain extent on customer sales incentives. Economic factors adversely affecting consumer demand for automobiles and automotive production, such as rising fuel costs, could adversely impact our net sales and net income. We typically experience decreased sales and operating income during the first fiscal quarter of each year due to the impact of scheduled customer plant shut-downs in July and new model changeovers.

Foreign Operations – As discussed under "Joint Ventures", we have joint venture investments in Mexico, Brazil and China. These operations are currently not material. However, as these operations expand, their success will depend, in part, on our and our partners' ability to anticipate and effectively manage certain risks inherent in international operations including: enforcing agreements and collecting receivables through certain foreign legal systems, payment cycles of foreign customers, compliance with foreign tax laws, general economic and political conditions in these countries and compliance with foreign laws and regulations.

Currency Exchange Rate Fluctuations – We incur a portion of our expenses in Mexican pesos. Exchange rate fluctuations between the U.S. dollar and the Mexican peso could have an adverse effect on our financial results.

Sources of and Fluctuations in Market Prices of Raw Materials – Our primary raw materials are high-grade zinc, brass, magnesium, aluminum, steel and plastic resins. These materials are generally available from a number of suppliers, but we have chosen to concentrate our sourcing with one primary vendor for each commodity or purchased component. We believe our sources of raw materials are reliable and adequate for our needs. However, the development of future sourcing issues related to using existing or alternative raw materials and the global availability of these materials as well as significant fluctuations in the market prices of these materials may have

MANAGEMENT'S DISCUSSION AND ANALYSIS

effect on our business and our financial results.

an adverse affect on our financial results if the increased raw material costs cannot be recovered from our customers.

Disruptions Due to Work Stoppages and Other Labor Matters – Our major customers and many of their suppliers have unionized work forces. Work stoppages or slow-downs experienced by our customers or their suppliers could result in slow-downs or closures of assembly plants where our products are included in assembled vehicles. For example, a strike by the United Auto Workers against a major General Motors Corporation supplier led to extended shut-downs of several General Motors Corporation's North American assembly plants in March 2008. A material work stoppage experienced by one or more of our customers could have an adverse effect on our business and our financial results. In addition, all production associates at our Milwaukee facility are unionized. A sixteen-day strike by these associates in June 2001 resulted in increased costs as all salaried associates worked with additional outside resources to produce the components necessary to meet customer requirements. The current contract with the unionized associates is effective through June 30, 2012. We may encounter further labor disruption after the expiration date of this contract and may also encounter unionization efforts in our other plants or other types of labor conflicts, any of which could have an adverse

Environmental and Safety Regulations – We are subject to Federal, state, local and foreign laws and other legal requirements related to the generation, storage, transport, treatment and disposal of materials as a result of our manufacturing and assembly operations. These laws include the Resource Conservation and Recovery Act (as amended), the Clean Air Act (as amended) and the Comprehensive Environmental Response, Compensation and Liability Act (as amended). We have an environmental management system that is ISO-14001 certified. We believe that our existing environmental management system is adequate for current and anticipated operations and we have no current plans for substantial capital expenditures in the environmental area. An environmental reserve was established in 1995 for estimated costs to remediate a site at our Milwaukee facility. The site was contaminated by a former above-ground solvent storage tank, located on the east side of the facility. The contamination occurred in 1985. This is being monitored in accordance with Federal, state and local requirements. We do not currently anticipate any material adverse impact on our results of operations, financial condition or competitive position as a result of compliance with Federal, state, local and foreign environmental laws or other legal requirements. However, risk of environmental liability and changes associated with maintaining compliance with environmental laws is inherent in the nature of our business and there is no assurance that material liabilities or changes could not arise.

Highly Competitive Automotive Supply Industry – The automotive component supply industry is highly competitive. Some of our competitors are companies, or divisions or subsidiaries of companies, that are larger than STRATTEC and have greater financial and technology capabilities. Our products may not be able to compete successfully with the products of these other companies, which could result in loss of customers and, as a result, decreased sales and profitability. Some of our major customers have also announced that they will be reducing their supply base. This could potentially result in the loss of these customers and consolidation within the supply base. The loss of any of our major customers could have a material adverse effect on our existing and future net sales and net income.

In addition, our competitive position in the North American automotive component supply industry could be adversely affected in the event that we are unsuccessful in making strategic acquisitions, alliances or establishing joint ventures that would enable us to expand globally. We principally compete for new business at the beginning of the development of new models and upon the redesign of existing models by our major customers. New model development generally begins two to five years prior to the marketing of such new models to the public. The failure to obtain new business on new models or to retain or increase business on redesigned existing models could adversely affect our business and financial results. In addition, as a result of relatively long lead times for many of our components, it may be difficult in the short-term for us to obtain new sales to replace any unexpected decline in the sale of existing products. Finally, we may incur significant product development expense in preparing to meet anticipated customer requirements which may not be recovered.

Program Volume and Pricing Fluctuations – We incur costs and make capital expenditures for new program awards based upon certain estimates of production volumes over the anticipated program life for certain vehicles. While we attempt to establish the price of our products for variances in production volumes, if the actual production of certain vehicle models is significantly less than planned, our net sales and net income may be adversely affected. We cannot predict our customers' demands for the products we supply either in the aggregate or for particular reporting periods.

Investments in Customer Program Specific Assets – We make investments in machinery and equipment used exclusively to manufacture products for specific customer programs. This machinery and equipment is capitalized and depreciated over the expected useful life of each respective asset. Therefore, the loss of any one of our major customers, the loss of specific vehicle models or the early cancellation of a vehicle model could result in impairment in the value of these assets and may have a material adverse effect on our financial results.

	Years Ended				
	June 29, 2008	July 1, 2007	July 2, 2006		
NET SALES Cost of goods sold	\$ 159,642	\$ 167,707	\$ 181,197		
	134,091	141,213	144,151		
GROSS PROFIT Engineering, selling, and administrative expenses Provision for doubtful accounts, net	25,551	26,494	37,046		
	23,962	20,189	22,067		
			1,622		
INCOME FROM OPERATIONS Interest income Interest expense Other income, net	1,589	6,305	13,357		
	2,749	3,611	2,563		
	–	-	—		
	230	715	960		
Minority interest	<u>(76</u>)	7 <u>5</u>	<u></u>		
INCOME BEFORE PROVISION FOR INCOME TAXES Provision for income taxes	4,492	10,706	16,880		
	1,225	2,523	4,403		
NET INCOME	\$ 3,267	\$ 8,183	\$ 12,477		
EARNINGS PER SHARE: BASIC DILUTED	\$ 0.94 \$ 0.94	\$ 2.30 \$ 2.30	\$ 3.36 \$ 3.35		
AVERAGE SHARES OUTSTANDING: BASIC DILUTED	3,487	3,552	3,716		
	3,494	3,555	3,720		

The accompanying Notes to Financial Statements are an integral part of these Consolidated Statements of Income.



CONSOLIDATED BALANCE SHEETS

(IN THOUSANDS, EXCEPT SHARE AMOUNTS AND PER SHARE AMOUNTS)

ASSETS CURRENT ASSETS: Cash and cash equivalents S 51,501 \$ 65,491 Receivables, less allowance for doubtful accounts of \$250 at June 29, 2008 and July 1, 2007 23,518 26,890 Inventories 10,269 7,166 18,244 18,244 Deferred income taxes 3,252 2,729 Income taxes recoverable 1,815 5			
ASSETS CURRENT ASSETS: S 51,501 \$ 65,491 Receivables, less allowance for doubtful accounts of \$250 at June 29, 2008 and July 1, 2007 23,518 26,890 Inventories 10,269 7,166 Customer tooling in progress 3,914 1,824 1,824 Deferred income taxes 3,252 2,729 Income taxes recoverable 1,815 -		June 29, 2008	July 1, 2007
Current Asserts: Cash and cash equivalents \$51,501 \$65,491 Receivables, less allowance for doubtful accounts of \$250 at June 29, 20,518 26,890 2008 and July 1, 2007 23,518 26,890 Inventories 10,269 7,166 Customer tooling in progress 3,914 1,824 Deferred income taxes 3,252 2,729 Income taxes recoverable 1,815	ASSETS	<u> </u>	<u> </u>
Receivables, less allowance for doubtful accounts of \$250 at June 29, 2008 and July 1, 2007 23,518 26,890 10 2008 and July 1, 2007 21,518 26,890 10 2008 and July 1, 2007 21,666 21,550 21			
23,518 26,890 Inventories 10,269 7,166 Customer tooling in progress 3,914 1,824 2,666 2,855 2,729 1,825 2,729 1,825 2,729 1,825 2,729 1,825 2,729 1,825 2,729 1,825 2,729 1,815 5 5 5 5 5 5 5 5 5		\$ 51,501	\$ 65,491
Inventories	Receivables, less allowance for doubtful accounts of \$250 at June 29,		
Customer tooling in progress 3,914 1,824 Deferred income taxes 3,252 2,729 Income taxes recoverable 1,815		•	,
Deferred income taxes 3,252 2,729 Income taxes recoverable 1,815 - Other current assets 8,997 8,464 Total current assets 103,266 112,564 DEFERRED INCOME TAXES 3,684 2,117 INVESTMENT IN JOINT VERTURES 3,642 2,813 PREPAID PENSION OBLIGATIONS 758 4,385 OTHER LONG-TERM ASSETS 27 41 PROPERTY, PLANT AND EQUIPMENT, NET 30,336 26,526 S141,713 \$148,446 LIABILITIES AND SHAREHOLDERS' EQUITY CURRENT LIABILITIES:		,	,
Total current assets 1,815 3,997 8,464 Total current assets 103,266 112,564 Total current assets 103,266 112,564 Total current assets 103,266 112,564 Total current assets 3,684 2,117 INVESTMENT IN JOINT VENTURES 3,684 2,813 PREPAID PENSION OBLIGATIONS 758 4,385 TOTHER LONG-TERM ASSETS 27 41 PROPERTY, PLANT AND EQUIPMENT, NET 30,336 26,526 \$141,713 \$148,446 LIABILITIES AND SHAREHOLDERS' EQUITY CURRENT LIABILITIES: Accounts payable \$15,974 \$16,575 Accured liabilities: 7,319 6,280 Environmental 2,648 2,655 Income taxes 7,319 6,280 Environmental 2,648 2,655 Income taxes 6,998 5,307 Total current liabilities 32,939 31,481 COMMITMENTS AND CONTINGENCIES - see note on page 28 BORROWINGS UNDER LINE OF CREDIT -			,
Other current assets 8,997 8,464 Total current assets 103,266 112,564 DEFERRED INCOME TAXES 3,684 2,117 INVESTMENT IN JOINT VENTURES 3,682 2,813 PREPAID PENSION OBLIGATIONS 758 4,385 OTHER LONG-TERM ASSETS 27 41 PROPERTY, PLANT AND EQUIPMENT, NET 30,336 26,526 LIABILITIES AND SHAREHOLDERS' EQUITY \$141,713 \$148,446 CURRENT LIABILITIES: \$ 15,974 \$16,575 Accounts payable \$15,974 \$16,575 Accound liabilities: 7,319 6,280 Environmental 2,648 2,655 Income taxes 7,319 6,280 Other 6,998 5,307 Total current liabilities 32,939 31,481 COMMITMENTS AND CONTINGENCIES – see note on page 28 BORROWINGS UNDER LINE OF CREDIT – – ACCRUED PENSION OBLIGATIONS 2,606 2,855 ACCRUED POSTRETIREMENT OBLIGATIONS 9,783 10,576			2,729
Total current assets 103,266 112,564		•	9.464
DEFERRED INCOME TAXES 3,684 2,117 INVESTMENT IN JOINT VENTURES 3,642 2,813 PREPAID PENSION OBLIGATIONS 758 4,385 OTHER LONG-TERM ASSETS 27 41 PROPERTY, PLANT AND EQUIPMENT, NET 30,336 26,526 \$141,713 \$148,446			
INVESTMENT IN JOINT VENTURES 3,642 2,813 PREPAID PENSION OBLIGATIONS 758 4,385 758	Total current assets	103,266	112,504
PREPAID PENSION OBLIGATIONS OTHER LONG-TERM ASSETS 758 4,385 PROPERTY, PLANT AND EQUIPMENT, NET 30,336 26,526 \$141,713 \$148,446 LIABILITIES AND SHAREHOLDERS' EQUITY CURRENT LIABILITIES: Accounts payable \$15,974 \$16,575 Accrued liabilities: 7,319 6,280 Payroll and benefits 7,319 6,280 Environmental 2,648 2,655 Income taxes - 664 Other 6,998 5,307 Total current liabilities 32,939 31,481 COMMITMENTS AND CONTINGENCIES – see note on page 28 BORROWINGS UNDER LINE OF CREDIT - - ACCRUED POSTRETIREMENT OBLIGATIONS 9,783 10,576 MINORITY INTEREST 953 574 SHAREHOLDERS' EQUITY: 2 69 69 Capital in excess of par value 78,885 78,122 Retained earnings 163,889 165,928 Accumulated other comprehensive loss (17,495) (14,341)	DEFERRED INCOME TAXES	3,684	2,117
OTHER LONG-TERM ASSETS PROPERTY, PLANT AND EQUIPMENT, NET 27 (30,336) (26,526) (3141,713) (3148,446) LIABILITIES AND SHAREHOLDERS' EQUITY CURRENT LIABILITIES: Accounts payable Accounts payable Survionmental Survivonmental Survionmental Survio		3,642	2,813
PROPERTY, PLANT AND EQUIPMENT, NET 30,336 26,526 \$141,713 \$148,446 LIABILITIES AND SHAREHOLDERS' EQUITY CURRENT LIABILITIES: Accounts payable \$15,974 \$16,575 Accrued liabilities Payroll and benefits 7,319 6,280 Environmental 2,648 2,655 Income taxes - 664 Other 6,998 5,307 Total current liabilities 32,939 31,481 COMMITMENTS AND CONTINGENCIES – see note on page 28 BORROWINGS UNDER LINE OF CREDIT - - ACCRUED PENSION OBLIGATIONS 2,606 2,855 ACCRUED POSTRETIREMENT OBLIGATIONS 9,783 10,576 MINORITY INTEREST 953 574 SHAREHOLDERS' EQUITY: Common stock, authorized 12,000,000 shares, \$.01 par value, issued 6,887,757 shares at June 29, 2008 and at July 1, 2007 69 69 Capital in excess of par value 78,885 78,122 Retained earnings 163,889 165,928 Accumulated other comprehensive loss (17,495)			•
\$141,713 \$148,446 LIABILITIES AND SHAREHOLDERS' EQUITY CURRENT LIABILITIES: Accounts payable \$ 15,974 \$ 16,575 Accrued liabilities: 7,319 6,280 Payroll and benefits 2,648 2,655 Income taxes - 664 Other 6,998 5,307 Total current liabilities 32,939 31,481 COMMITMENTS AND CONTINGENCIES – see note on page 28 BORROWINGS UNDER LINE OF CREDIT - - ACCRUED PENSION OBLIGATIONS 2,606 2,855 ACCRUED POSTRETIREMENT OBLIGATIONS 9,783 10,576 MINORITY INTEREST 953 574 SHAREHOLDERS' EQUITY: - 6 Common stock, authorized 12,000,000 shares, \$.01 par value, issued 6,887,757 shares at June 29, 2008 and at July 1, 2007 69 69 Capital in excess of par value 78,885 78,122 Retained earnings 163,889 165,928 Accumulated other comprehensive loss (17,495) (14,341)		-	
LIABILITIES AND SHAREHOLDERS' EQUITY CURRENT LIABILITIES: Accounts payable \$ 15,974 \$ 16,575 Accound liabilities: 7,319 6,280 Environmental 2,648 2,655 Income taxes - 664 Other 6,998 5,307 Total current liabilities 32,939 31,481 COMMITMENTS AND CONTINGENCIES – see note on page 28 BORROWINGS UNDER LINE OF CREDIT - - ACCRUED PENSION OBLIGATIONS 2,606 2,855 ACCRUED POSTRETIREMENT OBLIGATIONS 9,783 10,576 MINORITY INTEREST 953 574 SHAREHOLDERS' EQUITY: Common stock, authorized 12,000,000 shares, \$.01 par value, issued 6,887,757 shares at June 29, 2008 and at July 1, 2007 69 69 Capital in excess of par value 78,885 78,122 Retained earnings 163,889 165,928 Accumulated other comprehensive loss (17,495) (14,341) Less: Treasury stock at cost (3,444,548 shares at June 29, 2008 and 3,368,619 shares at July 1, 2007) (129,916) (126,818) <t< td=""><td>PROPERIT, PLANT AND EQUIPMENT, NET</td><td></td><td></td></t<>	PROPERIT, PLANT AND EQUIPMENT, NET		
CURRENT LIABILITIES: Accounts payable \$ 15,974 \$ 16,575 Accrued liabilities: \$ 2,648 2,655 Payroll and benefits 7,319 6,280 Environmental 2,648 2,655 Income taxes — 664 Other 6,998 5,307 Total current liabilities 32,939 31,481 COMMITMENTS AND CONTINGENCIES – see note on page 28 BORROWINGS UNDER LINE OF CREDIT — — ACCRUED PENSION OBLIGATIONS 2,606 2,855 ACCRUED POSTRETIREMENT OBLIGATIONS 9,783 10,576 MINORITY INTEREST 953 574 SHARE-HOLDERS' EQUITY: Common stock, authorized 12,000,000 shares, \$.01 par value, issued 6,887,757 shares at June 29, 2008 and at July 1, 2007 69 69 Capital in excess of par value 78,885 78,122 Retained earnings 163,889 165,928 Accumulated other comprehensive loss (17,495) (14,341) Less: Treasury stock at cost (3,444,548		\$141,713	\$148,446
CURRENT LIABILITIES: Accounts payable \$ 15,974 \$ 16,575 Accrued liabilities: \$ 2,648 2,655 Payroll and benefits 7,319 6,280 Environmental 2,648 2,655 Income taxes — 664 Other 6,998 5,307 Total current liabilities 32,939 31,481 COMMITMENTS AND CONTINGENCIES – see note on page 28 BORROWINGS UNDER LINE OF CREDIT — — ACCRUED PENSION OBLIGATIONS 2,606 2,855 ACCRUED POSTRETIREMENT OBLIGATIONS 9,783 10,576 MINORITY INTEREST 953 574 SHARE-HOLDERS' EQUITY: Common stock, authorized 12,000,000 shares, \$.01 par value, issued 6,887,757 shares at June 29, 2008 and at July 1, 2007 69 69 Capital in excess of par value 78,885 78,122 Retained earnings 163,889 165,928 Accumulated other comprehensive loss (17,495) (14,341) Less: Treasury stock at cost (3,444,548	LIABILITIES AND SHAREHOLDERS' EQUITY		
Accrued liabilities: Payroll and benefits 7,319 6,280 Environmental 2,648 2,655 Income taxes - 664 Other 6,998 5,307 Total current liabilities 32,939 31,481 COMMITMENTS AND CONTINGENCIES – see note on page 28			
Payroll and benefits 7,319 6,280 Environmental 2,648 2,655 Income taxes - 664 Other 6,998 5,307 Total current liabilities 32,939 31,481 COMMITMENTS AND CONTINGENCIES – see note on page 28 BORROWINGS UNDER LINE OF CREDIT - - ACCRUED PENSION OBLIGATIONS 2,606 2,855 ACCRUED POSTRETIREMENT OBLIGATIONS 9,783 10,576 MINORITY INTEREST 953 574 SHAREHOLDERS' EQUITY: - 69 69 Common stock, authorized 12,000,000 shares, \$.01 par value, issued 6,887,757 shares at June 29, 2008 and at July 1, 2007 69 69 Capital in excess of par value 78,885 78,122 78,122 Retained earnings 163,889 165,928 Accumulated other comprehensive loss (17,495) (14,341) Less: Treasury stock at cost (3,444,548 shares at June 29, 2008 and 3,368,619 shares at July 1, 2007) (126,818) (129,916) (126,818) Total shareholders' equity 95,432 102,960	Accounts payable	\$ 15,974	\$ 16,575
Environmental 2,648 2,655 Income taxes — 664 Other 6,998 5,307 Total current liabilities 32,939 31,481 COMMITMENTS AND CONTINGENCIES – see note on page 28 BORROWINGS UNDER LINE OF CREDIT — — ACCRUED PENSION OBLIGATIONS 2,606 2,855 ACCRUED POSTRETIREMENT OBLIGATIONS 9,783 10,576 MINORITY INTEREST 953 574 SHAREHOLDERS' EQUITY: Common stock, authorized 12,000,000 shares, \$.01 par value, issued 6,887,757 shares at June 29, 2008 and at July 1, 2007 69 69 Capital in excess of par value 78,885 78,122 Retained earnings 163,889 165,928 Accumulated other comprehensive loss (17,495) (14,341) Less: Treasury stock at cost (3,444,548 shares at June 29, 2008 and 3,368,619 shares at July 1, 2007) (129,916) (126,818) Total shareholders' equity 95,432 102,960	Accrued liabilities:		
Income taxes	•	•	,
Other 6,998 5,307 Total current liabilities 32,939 31,481 COMMITMENTS AND CONTINGENCIES – see note on page 28 BORROWINGS UNDER LINE OF CREDIT – – ACCRUED PENSION OBLIGATIONS 2,606 2,855 ACCRUED POSTRETIREMENT OBLIGATIONS 9,783 10,576 MINORITY INTEREST 953 574 SHAREHOLDERS' EQUITY: Common stock, authorized 12,000,000 shares, \$.01 par value, issued 6,887,757 shares at June 29, 2008 and at July 1, 2007 69 69 Capital in excess of par value 78,885 78,122 Retained earnings 163,889 165,928 Accumulated other comprehensive loss (17,495) (14,341) Less: Treasury stock at cost (3,444,548 shares at June 29, 2008 and 3,368,619 shares at July 1, 2007) (129,916) (126,818) Total shareholders' equity 95,432 102,960		2,648	,
Total current liabilities 32,939 31,481		- 000	
COMMITMENTS AND CONTINGENCIES – see note on page 28 BORROWINGS UNDER LINE OF CREDIT – – ACCRUED PENSION OBLIGATIONS 2,606 2,855 ACCRUED POSTRETIREMENT OBLIGATIONS 9,783 10,576 MINORITY INTEREST 953 574 SHAREHOLDERS' EQUITY: Common stock, authorized 12,000,000 shares, \$.01 par value, issued 6,887,757 shares at June 29, 2008 and at July 1, 2007 69 69 Capital in excess of par value 78,885 78,122 Retained earnings 163,889 165,928 Accumulated other comprehensive loss (17,495) (14,341) Less: Treasury stock at cost (3,444,548 shares at June 29, 2008 and 3,368,619 shares at July 1, 2007) (129,916) (126,818) Total shareholders' equity 95,432 102,960			
BORROWINGS UNDER LINE OF CREDIT - - ACCRUED PENSION OBLIGATIONS 2,606 2,855 ACCRUED POSTRETIREMENT OBLIGATIONS 9,783 10,576 MINORITY INTEREST 953 574 SHAREHOLDERS' EQUITY: Common stock, authorized 12,000,000 shares, \$.01 par value, issued 6,887,757 shares at June 29, 2008 and at July 1, 2007 69 69 Capital in excess of par value 78,885 78,122 Retained earnings 163,889 165,928 Accumulated other comprehensive loss (17,495) (14,341) Less: Treasury stock at cost (3,444,548 shares at June 29, 2008 and 3,368,619 shares at July 1, 2007) (129,916) (126,818) Total shareholders' equity 95,432 102,960	Total current liabilities	32,939	31,481
ACCRUED PENSION OBLIGATIONS 2,606 2,855 ACCRUED POSTRETIREMENT OBLIGATIONS 9,783 10,576 MINORITY INTEREST 953 574 SHAREHOLDERS' EQUITY: Common stock, authorized 12,000,000 shares, \$.01 par value, issued 6,887,757 shares at June 29, 2008 and at July 1, 2007 69 69 Capital in excess of par value 78,885 78,122 Retained earnings 163,889 165,928 Accumulated other comprehensive loss (17,495) (14,341) Less: Treasury stock at cost (3,444,548 shares at June 29, 2008 and 3,368,619 shares at July 1, 2007) (129,916) (126,818) Total shareholders' equity 95,432 102,960	COMMITMENTS AND CONTINGENCIES – see note on page 28		
ACCRUED POSTRETIREMENT OBLIGATIONS 9,783 10,576 MINORITY INTEREST 953 574 SHAREHOLDERS' EQUITY: Common stock, authorized 12,000,000 shares, \$.01 par value, issued 6,887,757 shares at June 29, 2008 and at July 1, 2007 69 69 Capital in excess of par value 78,885 78,122 Retained earnings 163,889 165,928 Accumulated other comprehensive loss (17,495) (14,341) Less: Treasury stock at cost (3,444,548 shares at June 29, 2008 and 3,368,619 shares at July 1, 2007) (129,916) (126,818) Total shareholders' equity 95,432 102,960	BORROWINGS UNDER LINE OF CREDIT	_	_
MINORITY INTEREST 953 574 SHAREHOLDERS' EQUITY: Common stock, authorized 12,000,000 shares, \$.01 par value, issued 6,887,757 shares at June 29, 2008 and at July 1, 2007 69 69 Capital in excess of par value 78,885 78,122 Retained earnings 163,889 165,928 Accumulated other comprehensive loss (17,495) (14,341) Less: Treasury stock at cost (3,444,548 shares at June 29, 2008 and (129,916) (126,818) Total shareholders' equity 95,432 102,960	ACCRUED PENSION OBLIGATIONS	2,606	2,855
SHAREHOLDERS' EQUITY: Common stock, authorized 12,000,000 shares, \$.01 par value, issued 6,887,757 shares at June 29, 2008 and at July 1, 2007 69 69 Capital in excess of par value 78,885 78,122 Retained earnings 163,889 165,928 Accumulated other comprehensive loss (17,495) (14,341) Less: Treasury stock at cost (3,444,548 shares at June 29, 2008 and 3,368,619 shares at July 1, 2007) (129,916) (126,818) Total shareholders' equity 95,432 102,960		,	,
Common stock, authorized 12,000,000 shares, \$.01 par value, issued 6,887,757 shares at June 29, 2008 and at July 1, 2007 69 69 Capital in excess of par value 78,885 78,122 Retained earnings 163,889 165,928 Accumulated other comprehensive loss (17,495) (14,341) Less: Treasury stock at cost (3,444,548 shares at June 29, 2008 and 3,368,619 shares at July 1, 2007) (129,916) (126,818) Total shareholders' equity 95,432 102,960		953	574
6,887,757 shares at June 29, 2008 and at July 1, 2007 69 69 Capital in excess of par value 78,885 78,122 Retained earnings 163,889 165,928 Accumulated other comprehensive loss (17,495) (14,341) Less: Treasury stock at cost (3,444,548 shares at June 29, 2008 and 3,368,619 shares at July 1, 2007) (129,916) (126,818) Total shareholders' equity 95,432 102,960	The state of the s		
Capital in excess of par value 78,885 78,122 Retained earnings 163,889 165,928 Accumulated other comprehensive loss (17,495) (14,341) Less: Treasury stock at cost (3,444,548 shares at June 29, 2008 and 3,368,619 shares at July 1, 2007) (129,916) (126,818) Total shareholders' equity 95,432 102,960		60	60
Retained earnings 163,889 165,928 Accumulated other comprehensive loss (17,495) (14,341) Less: Treasury stock at cost (3,444,548 shares at June 29, 2008 and 3,368,619 shares at July 1, 2007) (129,916) (126,818) Total shareholders' equity 95,432 102,960			
Accumulated other comprehensive loss (17,495) (14,341) Less: Treasury stock at cost (3,444,548 shares at June 29, 2008 and 3,368,619 shares at July 1, 2007) (129,916) (126,818) Total shareholders' equity 95,432 102,960		•	- /
Less: Treasury stock at cost (3,444,548 shares at June 29, 2008 and 3,368,619 shares at July 1, 2007) (129,916) (126,818) Total shareholders' equity 95,432 102,960		•	,
3,368,619 shares at July 1, 2007) (129,916) (126,818) Total shareholders' equity 95,432 102,960	Less: Treasury stock at cost (3,444,548 shares at June 29, 2008 and	, , ,	(,)
		<u>(129,916</u>)	(126,818)
\$141,713 \$148,446	Total shareholders' equity	95,432	102,960
	• •	\$141,713	\$148,446

The Accompanying Notes to Financial Statements are an integral part of these Consolidated Balance Sheets.

CONSOLIDATED STATEMENTS OF SHAREHOLDERS' EQUITY (IN THOUSANDS, EXCEPT PER SHARE AMOUNTS)

	Common Stock	Capital in Excess of Par Value	Retained Earnings	Accumulated Other Comprehensive Loss	Treasury Stock	Comprehensive Income
BALANCE JULY 3, 2005	\$69	<u>\$74,924</u>	\$145,268	\$(12,047)	\$(116,463)	
Net Income Translation adjustments Minimum pension	<u>-</u>		12,477 –	(317)		\$12,477 (317)
liability, net of tax of \$5,765 Comprehensive income	-	-	-	9,406	-	9,406 \$21,566
Purchase of common stock	_	-	_	_	(5,306)	
Stock-Based Compensation Exercise of stock options and	-	1,118	-	-	-	
employee stock purchases, including tax benefit of \$62		1,133			13	
BALANCE JULY 2, 2006	\$69	\$77,175	\$157,745	\$ (2,958)	\$(121,756)	
Net Income Translation adjustments Minimum pension liability, net of tax of			8,183 -	449	- -	8,183 449
\$14	-	-	-	24	_	<u>24</u> \$ 8,656
Comprehensive income Purchase of common					(5.075)	<u> </u>
stock Stock-Based	_	_	_	_	(5,075)	
Compensation Exercise of stock options and employee stock purchases, including	_	698	-	_	_	
tax benefit of \$69 Adjustments to initially adopt SFAS No. 158: Prior service costs,	-	249	-	-	13	
net of tax of \$1,363	-	_	_	2,224	_	
Net losses, net of tax of \$8,629				(14,080)		
BALANCE JULY 1, 2007						
	\$69	\$78,122	\$165,928	<u>\$(14,341</u>)	<u>\$(126,818</u>)	
Net Income Translation adjustments Pension and postretirement funded	<u>-</u>	-	3,267 -	- 714	-	\$ 3,267 714
status adjustment, net of tax of \$2,371 Comprehensive income	-	_	-	(3,868)	_	(3,868) \$ 113
Purchase of common stock	_	_	_	_	(3,109)	

Cash dividends declared (\$1.60 per					
share)	-	_	(5,652)	_	_
Stock-Based					
Compensation,					
including tax benefit					
on restricted stock					
dividends of \$13	_	745	_	_	_
Adoption of FIN 48	_	_	346	_	_
Employee stock					
purchases		18			11
BALANCE JUNE 29,					
2008	\$69	\$78,885	\$163,889	\$(17,495)	\$(129,916)

The accompanying Notes to Financial Statements are an integral part of these Consolidated Statements of Shareholders' Equity.

CONSOLIDATED STATEMENTS OF CASH FLOWS

(IN THOUSANDS)

		Years Ended		
	June 29, 2008	July 1, 2007	July 2, 2006	
CASH FLOWS FROM OPERATING ACTIVITIES				
Net Income	\$ 3,267	\$ 8,183	\$12,477	
Adjustments to reconcile net income to net cash provided	* -,	7 5,122	+ ·- , ···	
by operating activities:				
Minority Interest	26	(75)	_	
Depreciation	6,830	6,988	7,155	
Loss on disposition of property, plant and equipment	434	58	320	
Deferred income taxes	920	(359)	350	
Tax benefit from options exercised	_	23	61	
Stock-based compensation expense	741	738	1,118	
Provision for doubtful accounts	_	_	1,622	
Change in operating assets and liabilities:				
Receivables	3,465	1,434	(3,870)	
Inventories	(3,103)	2,171	2,317	
Other assets	(8,413)	(7,277)	(3,953)	
Accounts payable and accrued liabilities	163	(1,937)	2,184	
Other, net	(576)	<u>(153</u>)	(485)	
Net cash provided by operating activities	3,754	9,794	19,296	
CASH FLOWS FROM INVESTING ACTIVITIES				
Investment in joint ventures	_	(100)	(569)	
Additions to property, plant and equipment	(10,930)	(5,748)	(5,766)	
Proceeds received on sale of property, plant and				
equipment		21	22	
Net cash used in investing activities	(10,930)	(5,827)	<u>(6,313</u>)	
CASH FLOWS FROM FINANCING ACTIVITIES				
Purchase of common stock	(3,109)	(5,075)	(5,306)	
Exercise of stock options and employee stock purchases	29	238	1,085	
Dividends paid	(5, 133)	_	_	
Loan from minority interest	1,050	_	_	
Contribution from minority interest	349	649		
Net cash used in financing activities	(6,814)	(4,188)	(4,221)	
NET (DECREASE) INCREASE IN CASH AND CASH				
EQUIVALENTS	(13,990)	(221)	8,762	
CASH AND CASH EQUIVALENTS				
Beginning of year	65,491	65,712	56,950	
End of year	\$51,501	\$65,491	\$65,712	
SUPPLEMENTAL DISCLOSURE OF CASH FLOW				
INFORMATION				
Income taxes paid	\$ 3,238	\$ 3,231	\$ 3,120	
Interest paid	_	_	_	

The accompanying Notes to Financial Statements are an integral part of these Consolidated Statements of Cash Flows.

NOTES TO FINANCIAL STATEMENTS

ORGANIZATION AND SUMMARY OF SIGNIFICANT ACCOUNTING POLICIES

STRATTEC SECURITY CORPORATION designs, develops, manufactures and markets mechanical locks and keys, electronically enhanced locks and keys, steering column and instrument panel ignition lock housings, latches, door handles and related access control products for North American automotive customers, and for global automotive manufacturers through the VAST Alliance in which we participate with WITTE Automotive of Velbert, Germany and ADAC Automotive of Grand Rapids, Michigan. STRATTEC's history in the automotive business spans 100 years.

The accompanying consolidated financial statements reflect the consolidated results of STRATTÉC SECURITY CORPORATION, its wholly owned Mexican subsidiaries, STRATTEC de Mexico and STRATTEC Componentes Automotrices, and its majority owned subsidiary, ADAC-STRATTEC LLC. STRATTEC SECURITY CORPORATION is located in Milwaukee, Wisconsin. STRATTEC de Mexico and STRATTEC Componentes Automotrices are located in Juarez, Mexico. ADAC-STRATTEC LLC has operations in El Paso, Texas and Juarez, Mexico. STRATTEC has only one reporting segment.

The significant accounting policies followed in the preparation of these financial statements, as summarized in the following paragraphs, are in conformity with accounting principles generally accepted in the United States of America (U.S. GAAP).

Principles of Consolidation and Presentation: The accompanying consolidated financial statements include the accounts of STRATTEC SECURITY CORPORATION, its wholly owned Mexican subsidiaries, and its majority owned subsidiary. Equity investments for which STRATTEC exercises significant influence but does not control and is not the primary beneficiary are accounted for using the equity method. All intercompany transactions and balances have been eliminated.

Reclassifications: Certain reclassifications have been made to the 2006 and 2007 financial statements to conform to the 2008 presentation.

Fiscal Year: Our fiscal year ends on the Sunday nearest June 30. The years ended June 29, 2008, July 1, 2007 and July 2, 2006 are each comprised of 52 weeks.

Use of Estimates: The preparation of financial statements in conformity with U.S. GAAP requires management to make estimates and assumptions that affect the reported amounts of assets, liabilities, revenues and expenses for the periods presented. These estimates and assumptions could also affect the disclosure of contingencies. Actual results and outcomes may differ from management's estimates and assumptions.

Cash and Cash Equivalents: Cash and cash equivalents include all short-term investments with an original maturity of three months or less due to the short-term nature of the instruments. Excess cash balances are placed in a money market account at a high quality financial institution and in short-term commercial paper.

Fair Value of Financial Instruments: The fair value of our cash and cash equivalents, accounts receivable and accounts payable approximated book value as of June 29, 2008 and July 1, 2007.

Receivables: Receivables consist primarily of trade receivables due from Original Equipment Manufacturers in the automotive industry and locksmith distributors relating to our service and aftermarket business. We evaluate the collectibility of receivables based on a number of factors. An allowance for doubtful accounts is recorded for significant past due receivable balances based on a review of the past due items, general economic conditions and the industry as a whole. In connection with the filing for Chapter 11 bankruptcy protection by Delphi Corporation on October 8, 2005, \$3.4 million of pre-petition Chapter 11 accounts receivable was sold to a third party for \$1.78 million. This resulted in a write-off of \$1.62 million of accounts receivable during fiscal 2006. Changes in the allowance for doubtful accounts are as follows (thousands of dollars):

	Balance,	Provision		Balance,
	Beginning	Beginning Charged to		End of
	of Year	Expense	Written Off	Year
Year ended June 29, 2008	\$ 250	\$ -	\$ -	\$ 250
Year ended July 1, 2007	\$ 250	\$ -	\$ -	\$ 250
Year ended July 2, 2006	\$ 250	\$ 1,622	\$ 1,622	\$ 250

Inventories: Inventories are comprised of material, direct labor and manufacturing overhead, and are stated at the lower of cost or market. The last-in, first-out (LIFO) method is used for determining the cost of the inventories at the end of each period for approximately 94 percent of the consolidated balance. Inventories consist of the following (thousands of dollars):

	<u>June 29, 2008</u>	July 1, 2007
Finished products	\$ 2,521	\$ 2,660
Work in process	4,379	4,522
Purchased materials	7,414	4,813
LIFO reserve	(4,045)	(4,829)
	\$10,269	\$ 7,166

Inventory quantities were reduced during 2007 and 2006 which resulted in a liquidation of LIFO inventory layers carried at lower costs. The effect of the liquidations decreased cost of goods sold by approximately \$292,000 in 2007 and \$106,000 in 2006.

NOTES TO FINANCIAL STATEMENTS

Customer Tooling in Progress: We incur costs related to tooling used in component production and assembly. Costs for development of certain tooling, which will be directly reimbursed by the customer whose parts are produced from the tool, are accumulated on the balance sheet and are then billed to the customer. The accumulated costs are billed upon formal acceptance by the customer of products produced with the individual tool. Other tooling costs are not directly reimbursed by the customer. These costs are capitalized and amortized over the life of the related product based on the fact that the related tool will be used over the life of the supply arrangement.

Repair and Maintenance Supply Parts: We maintain an inventory of repair and maintenance supply parts in support of operations. This inventory includes critical repair parts for all production equipment as well as general maintenance items. The inventory of critical repair parts is required to avoid disruptions in our customers' just-in-time production schedules due to a lack of spare parts when equipment break-downs occur. All required critical repair parts are on hand when the related production equipment is placed in service and maintained to satisfy the customer model life production and service requirements, which may be 12 to 15 years. As repair parts are used, additional repair parts are purchased to maintain a minimum level of spare parts inventory. Depending on maintenance requirements during the life of the equipment, excess quantities of repair parts arise. Excess quantities are kept on hand and are not disposed of until the equipment is no longer in service. A repair and maintenance supply parts reserve is maintained to recognize the normal adjustment of inventory for obsolete and slow moving supply and maintenance parts. The adequacy of the reserve is reviewed periodically in relation to the repair parts inventory balances. The gross balance of the repair and maintenance supply parts inventory was approximately \$1.9 million at June 29, 2008, \$1.8 million at July 1, 2007, and \$1.9 million at July 2, 2006. The repair and maintenance supply parts inventory balance is included in other current assets in the Consolidated Balance Sheets. The activity related to the repair and maintenance supply parts reserve is as follows (thousands of dollars):

	Balance,	Provision		Balance,
	Beginning	Charged to	Amounts	End of
	of Year	Expense	Written Off	Year
Year ended June 29, 2008	\$ 640	\$ 145	\$ 135	\$ 650
Year ended July 1, 2007	\$ 650	\$ 32	\$ 42	\$ 640
Year ended July 2, 2006	\$ 650	\$ 49	\$ 49	\$ 650

Property, Plant and Equipment: Property, plant and equipment are stated at cost. Plant and equipment are depreciated on a straight-line basis over the estimated useful lives of the assets as follows:

Classification	Expe	cted Useful Lives
Land improvements		20 years
Buildings and improvements		20 to 35 years
Machinery and equipment		3 to 10 years
Property, plant and equipment consist of the following (thouse	ands of dollars):	
	June 29, 2008	July 1, 2007
Land and improvements	\$ 3,349	\$ 1,405
Buildings and improvements	12,913	12,712
Machinery and equipment	103,183	98,803
	119,445	112,920
Less: accumulated depreciation	(89,109)	(86,394)
	\$ 30,336	\$ 26,526

Long-lived assets are reviewed for impairment whenever events or changes in circumstances indicate that the carrying amount of an asset may not be recoverable. Recoverability of assets to be held and used is measured by a comparison of the carrying amount of an asset to future net undiscounted cash flows expected to be generated by the asset. If such assets are considered to be impaired, the impairment recognized is measured by the excess of the carrying amount of the assets over the fair value of the assets. Assets to be disposed of are reported at the lower of the carrying amount or fair value, less estimated costs to sell. In 2008, a loss was recognized on a customer program specific fixed asset in the amount of \$382,000.

Expenditures for repairs and maintenance are charged to expense as incurred. Expenditures for major renewals and betterments, which significantly extend the useful lives of existing plant and equipment, are capitalized and depreciated. Upon retirement or disposition of plant and equipment, the cost and related accumulated depreciation are removed from the accounts and any resulting gain or loss is recognized in income.

Supplier Concentrations: Approximately 25 percent, 31 percent, and 35 percent of all inventory purchases were made from three major suppliers during 2008, 2007 and 2006, respectively. We have long-term contracts or arrangements with most of our suppliers to guarantee the availability of merchandise.

NOTES TO FINANCIAL STATEMENTS

Labor Concentrations: We had approximately 2,000 full-time employees of which approximately 217 or 10.9 percent were represented by a labor union at June 29, 2008. The employees represented by a labor union account for all production associates at our Milwaukee facility. The current contract with the unionized associates is effective through June 30, 2012.

Revenue Recognition: Revenue is recognized upon the shipment of products, which is when title passes, payment terms are final, we have no remaining obligations and the customer is required to pay. Revenue is recognized net of estimated returns and discounts, which is recognized as a deduction from revenue at the time of the shipment.

Research and Development Costs: Expenditures relating to the development of new products and processes, including significant improvements and refinements to existing products, are expensed as incurred. Research and development expenditures were approximately \$2.9 million in 2008, \$2.2 million in 2007, and \$2.3 million in 2006.

Self Insurance and Loss Sensitive Plans: We have self-insured medical and dental plans covering all eligible U.S. associates. The claims handling process for the self-insured plans is managed by a third party administrator. Stop-loss insurance coverage limits our liability on a per individual per calendar year basis. The per individual per calendar year stop-loss limit was \$150,000 in each calendar year 2006 through 2008. In calendar 2005, we also maintained stop-loss insurance coverage on an aggregate per calendar year basis. The aggregate stop-loss limit was approximately \$6.1 million in calendar year 2005. Each covered individual can receive up to \$2 million in total benefits during his or her lifetime. Once an individual's medical claims reach \$2 million, we are no longer liable for any additional claims for that individual.

We maintain an insured workers' compensation program covering all U.S. associates. The insurance is renewed annually, with a renewal date of February 27. The policy may be a guaranteed cost policy or a loss sensitive policy. Under a guaranteed cost policy, the ultimate cost is known at the beginning of the policy period and is subject to change only as a result of changes in payrolls. Under a loss sensitive policy, the ultimate cost is dependent upon losses incurred during each policy period. The incurred loss amount for loss sensitive policies will continue to change as claims develop and are settled in future reporting periods.

The expected ultimate cost for claims incurred under the self-insured medical and dental plans and loss sensitive workers' compensation plan as of the balance sheet date is not discounted and is recognized as an expense. The expected ultimate cost of claims is estimated based upon the aggregate liability for reported claims and an estimated liability for claims incurred but not reported, which is based on analysis of historical data, current trends and information available from the insurance carrier. The expected ultimate cost for claims incurred under the self-insured medical and dental plans that has not been paid as of the balance sheet date is included in the accrued payroll and benefits liabilities amount in our Consolidated Balance Sheets. The schedule of premium payments due under the workers compensation plan requires a larger percentage of the estimated premium dollars to be paid during the beginning of the policy period. The excess of the premium payments over the expected ultimate cost for claims incurred as of the balance sheet date is included in other current assets in our Consolidated Balance Sheets.

Changes in the balance sheet amounts for self-insured and loss sensitive plans are as follows (thousands of dollars):

	Balance, Beginning	Provision Charged to	Davinanta	Balance, End of
	of Year	Expense	Payments	Year
Year ended June 29, 2008				
Incurred but not reported claims reserve for				
self-insured plans	\$300	\$ 2,408	\$ 2,408	\$300
Workers' Compensation	(251)	254	143	(140)
Year ended July 1, 2007	, ,			,
Incurred but not reported claims reserve for				
self-insured plans	\$400	\$ 2.250	\$ 2.350	\$300
Workers' Compensation	(185)	331	397	(251)
Year ended July 2, 2006	(155)			(== - /
Incurred but not reported claims reserve for				
self-insured plans	\$500	\$ 2,733	\$ 2.833	\$400
Workers' Compensation	(202)	314	297	(185)
Workers Compensation	(202)	014	251	(100)

Product Warranty: We provide a specific accrual for known product issues. Historical activity for product issues has not been significant.



NOTES TO FINANCIAL STATEMENTS

Foreign Currency Translation: The financial statements of our foreign subsidiaries and equity investees are translated into U.S. dollars using the exchange rate at each balance sheet date for assets and liabilities and the average exchange rate for each applicable period for sales, costs and expenses. Foreign currency translation gains and losses are included as a component of other accumulated comprehensive loss. Foreign currency transaction gains and losses are included in other income, net in the Consolidated Income Statements and are not significant for any period presented.

Accumulated Other Comprehensive Loss: Accumulated other comprehensive loss is comprised of the following (thousands of dollars):

Minimum pension liability, net of tax Unrecognized pension and postretirement benefit liabilities,	<u>June 29, 2008</u> \$ –	July 1, 2007 \$ –	July 2, 2006 \$ 62
net of tax	15,762	11,894	_
Foreign currency translation	1,733	2,447	2,896
	\$17,495	\$14,341	\$ 2,958

Deferred taxes have not been provided for the foreign currency translation adjustments in accordance with Statement of Financial Accounting Standards (SFAS) No. 109, "Accounting for Income Taxes."

Accounting For Stock-Based Compensation: We maintain an omnibus stock incentive plan. This plan provides for the granting of stock options, shares of restricted stock and stock appreciation rights. The Board of Directors has designated 1,700,000 shares of common stock available for the grant of awards under the plan. Remaining shares available to be granted under the plan as of June 29, 2008 were 380,463. Awards that expire or are cancelled without delivery of shares become available for re-issuance under the plan. We issue new shares of common stock to satisfy stock option exercises.

Nonqualified and incentive stock options and shares of restricted stock have been granted to our officers and specified employees under the stock incentive plan. Stock options granted under the plan may not be issued with an exercise price less than the fair market value of the common stock on the date the option is granted. Stock options become exercisable as determined at the date of grant by the Compensation Committee of the Board of Directors. The options expire 5 to 10 years after the grant date unless an earlier expiration date is set at the time of grant. The options vest 1 to 3 years after the date of grant. Shares of restricted stock granted under the plan are subject to vesting criteria determined by the Compensation Committee of the Board of Directors at the time the shares are granted. Restricted shares granted have voting and dividend rights. The restricted stock granted vests 3 years after the date of grant.

The fair value of each stock option grant was estimated as of the date of grant using the Black-Scholes pricing model. The resulting compensation cost for fixed awards with graded vesting schedules is amortized on a straight-line basis over the vesting period for the entire award. The expected term of awards granted is determined based on historical experience with similar awards, giving consideration to the expected term and vesting schedules. The expected volatility is determined based on our historical stock prices over the most recent period commensurate with the expected term of the award. The risk-free interest rate is based on U.S. Treasury zero-coupon issues with a remaining term commensurate with the expected term of the award. Expected pre-vesting option forfeitures are based primarily on historical data. The fair value of each restricted stock grant was based on the market price of the underlying common stock as of the date of grant. The resulting compensation cost is amortized on a straight line basis over the vesting period. We record stock based compensation only for those awards that are expected to vest.

As of June 29, 2008, there was \$7,000 of total unrecognized compensation cost related to stock options granted under the plan. This cost is expected to be recognized over a weighted average period of 1 month. As of June 29, 2008, there was \$450,000 of total unrecognized compensation cost related to restricted stock grants under the plan. This cost is expected to be recognized over a weighted average period of 11 months. Total unrecognized compensation cost will be adjusted for any future changes in estimated and actual forfeitures.

No stock options were exercised during fiscal 2008.

The intrinsic value of stock options exercised and the fair value of stock options vested are as follows (in thousands of dollars):

	rears Linded				
	June 29, 2008	July 1, 2007	July 2, 2006		
Intrinsic value of options exercised	\$ 0	\$ 186	\$ 188		
Fair value of stock options vesting	\$ 273	\$ 762	\$ 1,480		

Vears Ended

NOTES TO FINANCIAL STATEMENTS

No options were granted during 2008 or 2007. The grant date fair values and assumptions used to determine compensation expense in 2006 are as follows:

Options Granted During	<u>2006</u>
Weighted average grant date fair value:	
Options issued at grant date market value	n/a
Options issued above grant date market value	\$11.92
Assumptions:	
Risk free interest rates	4.08%
Expected volitilty	31.77%
Expected term (in years)	4.00

No dividends were assumed in the grant date fair value calculations as we did not intend to pay cash dividends on our common stock as of the grant date.

The range of options outstanding as of June 29, 2008, is as follows:

	Number of Options Outstanding/Exercisable	Weighted Average Exercise Price Outstanding/Exercisable	Weighted Average Remaining Contractual Life Outstanding (In Years)
\$31.95-\$44.93	5,100/5,100	\$39.25/\$39.25	3.7
\$53.07-\$56.08	56,500/56,500	\$53.87/\$56.87	5.4
Over \$61.21	126,180/86,840	<u>\$61.72/\$61.94</u>	2.4
		\$58.74/\$58.09	

Recent Accounting Pronouncements: In December 2007, the Financial Accounting Standards Board issued Statement of Financial Accounting Standards (SFAS) No. 160, "Noncontrolling Interests in Consolidated Financial Statements – an amendment to ARB No. 51." SFAS No. 160 establishes accounting and reporting standards that require the ownership interest in subsidiaries held by parties other than the parent be clearly identified and presented in the consolidated balance sheets within equity, but separate from the parent's equity, the amount of consolidated net income attributable to the parent and the noncontrolling interest be clearly identified and presented on the face of the consolidated statements of income, and changes in a parent's ownership interest while the parent retains its controlling financial interest in its subsidiary be accounted for consistently. This statement is effective for fiscal years beginning after December 15, 2008 and will be effective for us beginning in fiscal 2010. We do not expect the new standard to have a material impact on our financial position or results of operations.

In December 2007, the FASB issued SFAS No. 141(R), "Business Combinations." SFAS No. 141(R) retains the underlying concepts of SFAS No. 141 in that all business combinations are required to be accounted for at fair value under the acquisition method of accounting, but SFAS No. 141(R) changed the method of applying the acquisition method in a number of aspects. SFAS No. 141(R) will require that (1) for all business combinations, the acquirer records all assets and liabilities of the acquired business, including goodwill, generally at their fair values; (2) certain contingent assets and liabilities acquired be recognized at their fair value on the acquisition date; (3) contingent consideration be recognized at its fair value on the acquisition date and, for certain arrangements, changes in fair value will be recognized in earnings when settled; (4) acquisition related transaction and restructuring costs be expensed rather than treated as part of the cost of the acquisition and included in the amount recorded for assets acquired; (5) in step acquisitions, previous equity interests in an acquiree held prior to obtaining control be remeasured to their acquisition date fair values, with any gain or loss recognized in earnings; and (6) when making adjustments to finalize initial accounting, companies revise any previously issued post-acquisition financial information in future financial statements to reflect any adjustments as if they had been recorded on the acquisition date. SFAS No. 141(R) is effective on a prospective basis for all business combinations for which the acquisition date is on or after the beginning of the first annual period subsequent to December 15, 2008, with the exception of the accounting for valuation allowances on deferred taxes and acquired tax contingencies. SFAS No. 141(R) amends SFAS No. 109 such that the adjustments made to valuation allowances on deferred taxes and acquired tax contingencies associated with acquisitions that closed prior to the effective date of this statement should also apply the provisions of SFAS No. 141(R). This standard will be applied to all future business combinations in accordance with the effective dates.



NOTES TO FINANCIAL STATEMENTS

INVESTMENT IN JOINT VENTURES

We participate in certain Alliance Agreements with WITTE Automotive ("WITTE") and ADAC Automotive ("ADAC"). WITTE, of Velbert, Germany, is a privately held automotive supplier. WITTE designs, manufactures and markets components including locks and keys, hood latches, rear compartment latches, seat back latches, door handles and specialty fasteners. WITTE's primary market for these products has been Europe. ADAC, of Grand Rapids, Michigan, is a privately held automotive supplier and manufactures engineered products, including door handles and other automotive trim parts, utilizing plastic injection molding, automated painting and various assembly processes.

The Alliance provides a set of cross-licensing agreements for the manufacture, distribution and sale of WITTE products by STRATTEC and ADAC in North America, and the manufacture, distribution and sale of STRATTEC and ADAC products by WITTE in Europe. Additionally, a joint venture company, Vehicle Access Systems Technology LLC ("VAST LLC"), in which WITTE, STRATTEC and ADAC each hold a one-third interest, exists to seek opportunities to manufacture and sell the companies' products in areas of the world outside of North America and Europe.

VAST LLC participates in joint ventures in Brazil and China. VAST do Brasil, a joint venture between VAST LLC and Ifer do Brasil Ltda., was formed to service customers in South America. VAST Fuzhou and VAST Great Shanghai, joint ventures between VAST LLC, Fortitude Corporation and a unit of Elitech Technology Co. Ltd. of Taiwan, are the base of operations to service our automotive customers in the Asian market.

The VAST investments are accounted for using the equity method of accounting. The activities related to the VAST joint ventures resulted in a gain of approximately \$561,000 in 2008 and \$394,000 in 2007. A capital contribution of \$100,000 was made to the VAST LLC joint venture in 2007 primarily in support of general operating expenses. No capital contributions were made in 2008.

In 2007, we entered into a joint venture with ADAC, in which STRATTEC holds a 50.1 percent interest and ADAC holds a 49.9 percent interest. The joint venture was created to establish injection molding and door handle assembly operations in Mexico. ADAC-STRATTEC LLC, a Delaware limited liability company, was formed on October 27, 2006. An additional Mexican entity, ADAC-STRATTEC de Mexico, which is wholly owned by ADAC-STRATTEC LLC, was formed on February 21, 2007. ADAC-STRATTEC de Mexico production activities began in July 2007. ADAC-STRATTEC LLC's financial results are consolidated with the financial results of STRATTEC and resulted in increased net income to STRATTEC of \$26,000 in 2008 and reduced net income of \$75,000 in 2007.

In combination with WITTE and VAST LLC, we have reached a definitive agreement to acquire certain assets, primarily equipment and inventory, and assume certain employee liabilities of Delphi Corporation's Power Products business for \$7.8 million, subject to closing agreements. STRATTEC will acquire the North American portion of Delphi's Power Products business. WITTE will participate in the North American portion as a minority investor. WITTE will acquire the European portion and VAST LLC will acquire the Asian portion. The transaction is subject to both customary and other closing conditions relating to Delphi's bankruptcy court proceedings. We expect to complete the transaction before the end of calendar 2008.

Delphi's Power Products business designs, develops, tests, manufactures, markets and sells power systems to operate vehicle sliding doors, and rear compartment access points such as liftgates and trunk lids. In addition the product line includes power cinching latches and power cinching strikers used in these systems. Current customers for these products supplied from North America include Chrysler LLC, Hyundai/Kia Motor Company, General Motors Corporation and Ford Motor Company.

LINE OF CREDIT

We have a \$50.0 million unsecured line of credit (the "Line of Credit"), which expires October 31, 2008. Interest on borrowings under the Line of Credit are at varying rates based on the London Interbank Offering Rate or the bank's prime rate. There were no outstanding borrowings at June 29, 2008 or July 1, 2007. There were no borrowings under the Line of Credit during 2008, 2007 or 2006.

COMMITMENTS AND CONTINGENCIES

In 1995, we recorded a provision of \$3.0 million for estimated costs to remediate a site at our Milwaukee facility. The site was contaminated by a solvent spill, which occurred in 1985, from a former above-ground solvent storage tank located on the east side of the facility. The reserve was established based on third party estimates to adequately cover the cost for active remediation of the contamination. We continue to monitor and evaluate the site with the use of groundwater monitoring wells that are installed on the property. An environmental consultant samples these wells one to two times a year to determine the status of the

2008 STRATTEC Annual Report

NOTES TO FINANCIAL STATEMENTS

contamination and the potential for remediation of the contamination by natural attenuation, the dissipation of the contamination over time to concentrations below applicable standards. If such sampling evidences a sufficient degree of and trend toward natural attenuation of the contamination, we may be able to obtain a closure letter from the regulatory authorities resolving the issue without the need for active remediation. If a sufficient degree and trend toward natural attenuation is not evidenced by sampling, a more active form of remediation beyond natural attenuation may be required. The sampling has not yet satisfied all of the requirements for closure by natural attenuation. As a result sampling continues and the reserve remains. The reserve is not measured on a discounted basis. Management believes, based upon findings-to-date and known environmental regulations, that the environmental reserve at June 29, 2008, is adequate to cover any future developments.

At June 29, 2008, we had purchase commitments for zinc, aluminum, other purchased parts and natural gas totaling approximately \$10.1 million payable in 2009 and \$1.8 million payable in 2010. Capital purchase obligations for the construction of a new manufacturing facility in Juarez, Mexico total \$5.4 million payable in 2009. The new facility will replace our current leased facility. Minimum rental commitments under all non-cancelable operating leases with a term in excess of one year are payable as follows: 2009-\$478,000; 2010-\$293,000; 2011-\$261,000; 2012-\$248,000; 2013-\$135,000; 2014-\$137,000; 2015-\$69,000. Rental expense under all non-cancelable operating leases totaled approximately \$622,000 in 2008 and \$595,000 in both 2007 and 2006.

INCOME TAXES

The provision for income taxes consists of the following (thousands of dollars):

	<u>2008</u>	<u>2007</u>	<u>2006</u>
Currently payable:			
Federal	\$ 62	\$2,624	\$5,089
State	226	485	738
State refund claim recovery	_	(506)	(1,814)
Foreign	17	279	40
	305	2,882	4,053
Deferred tax (benefit) provision	920	(359)	350
	\$1,225	\$2,523	\$4,403

The items accounting for the difference between income taxes computed at the Federal statutory tax rate and the provision for income taxes are as follows:

	<u>2008</u>	<u>2007</u>	<u>2006</u>
U.S. statutory rate	34.0%	34.0%	34.4%
State taxes, net of Federal tax benefit	4.6	2.6	3.1
State refund claim recovery	_	(3.1)	(7.1)
Foreign sales benefit	_	(4.2)	_
Foreign Subsidiaries	(8.1)	(4.9)	(3.9)
Other	(3.2)	(.8)	(.4)
	27.3%	23.6%	26.1%

The 2008 and 2007 income tax provisions include favorable tax benefits related to the operation of our Mexican subsidiaries as Maquiladora entities. The 2007 income tax provision includes a state refund claim recovery. The 2007 claim recovery, net of the Federal income tax impact, was approximately \$329,000. The 2006 income tax provision includes a state refund claim recovery and a favorable state income tax adjustment. The 2006 claim recovery and tax adjustment, net of the Federal income tax impact, was approximately \$1.2 million. The 2006 income tax provision also includes a favorable foreign tax adjustment related to the operation of our Mexican subsidiaries of \$664,000.

NOTES TO FINANCIAL STATEMENTS

The components of deferred tax assets and (liabilities) are as follows (thousands of dollars):

	June 29, 2008	July 1, 2007
Deferred income taxes-current:		
Repair and maintenance supply parts reserve	\$ 247	\$ 243
Payroll-related accruals	850	475
Environmental reserve	1,006	1,009
Accrued customer pricing	1,245	1,245
Other	(96)	(243)
	\$ 3,252	\$ 2,729
Deferred income taxes–noncurrent:		
Accrued pension obligations	\$(6,513)	\$(4,588)
Unrecognized pension and postretirement benefit plan		
liabilities	9,661	7,290
Accumulated depreciation	(2,319)	(2,863)
Stock-based compensation	806	564
Postretirement obligations	1,721	1,714
Other	328	
	\$ 3,684	\$ 2,117

Deferred income tax balances reflect the effects of temporary differences between the carrying amounts of assets and liabilities and their tax bases and are stated at enacted tax rates expected to be in effect when taxes are actually paid or recovered.

Foreign income before the provision for income taxes was \$1.6 million in 2008, \$1.5 million in 2007 and \$1.8 million in 2006. No provision for Federal income taxes was made on earnings of foreign subsidiaries and joint ventures that are considered permanently invested or that would be offset by foreign tax credits upon distribution. Such undistributed earnings at June 29, 2008 were \$9.7 million.

We adopted the provisions for FASB Interpretation No. 48 (FIN 48), Accounting for Uncertainty in Income Taxes, on July 2, 2007. As a result of the implementation of FIN 48, we recognized a decrease of \$346,000 in accrued income taxes and a corresponding adjustment to the beginning balance of retained earnings on the Consolidated Balance Sheet. The total liability for unrecognized tax benefits was \$1.1 million and \$1.2 million as of July 2, 2007 and June 29, 2008. This liability includes approximately \$87,000 of accrued interest at July 2, 2007 and \$113,000 of accrued interest at June 29, 2008. The liability does not include an amount for accrued penalties. The amount of unrecognized tax benefits that, if recognized, would affect the effective tax rate was approximately \$760,000 at July 2, 2007 and \$886,000 at June 29, 2008. We recognize interest and penalties related to unrecognized tax benefits in the provision for income taxes.

A reconciliation of the beginning and ending amount of unrecognized tax benefits is as follows (thousands of dollars):

Unrecognized tax benefits July 2, 2007	\$1,063
Gross increases – tax positions in prior years	131
Gross decreases – tax positions in prior years	_
Gross increases – current period tax positions	251
Lapse of statute of limitations	(267)
Unrecognized tax benefits June 30, 2008	\$1,178

NOTES TO FINANCIAL STATEMENTS

We or one of our subsidiaries files income tax returns in the United States (Federal), Wisconsin (state), Michigan (state) and various other states, Mexico and other foreign jurisdictions. We are not currently subject to income tax examinations in any of our significant tax jurisdictions. Tax years open to examination by tax authorities under the statute of limitations include fiscal 2005 through 2008 for Federal, fiscal 2003 through 2008 for most states and calendar 2003 through 2007 for foreign jurisdictions.

RETIREMENT PLANS AND POSTRETIREMENT COSTS

We have a noncontributory defined benefit pension plan covering substantially all U.S. associates. Benefits are based on years of service and final average compensation. Our policy is to fund at least the minimum actuarially computed annual contribution required under the Employee Retirement Income Security Act of 1974 (ERISA). Plan assets consist primarily of listed equity and fixed income securities.

We have a noncontributory supplemental executive retirement plan (SERP), which is a nonqualified defined benefit plan. The SERP will pay supplemental pension benefits to certain key employees upon retirement based upon the employees' years of service and compensation. The SERP is being funded through a Rabbi Trust with M&I Trust Company. The trust assets had a value of \$3.9 million at June 29, 2008 and \$4.1 million at July 1, 2007. These assets are included in other current assets in the Consolidated Balance Sheets. The projected benefit obligation was \$2.7 million at June 29, 2008 and \$3.0 million at July 1, 2007. The SERP liabilities are included in the pension tables below. However, the trust assets are excluded from the table as they do not qualify as plan assets.

We also sponsor a postretirement health care plan for all U.S. associates hired prior to June 2, 2001. The expected cost of retiree health care benefits is recognized during the years that the associates who are covered under the plan render service. In June 2005, amendments were made to the postretirement plan including a change in the number of years of allowed benefit and a change in the medical plan providing the benefit coverage. The maximum number of years of benefit was reduced from 10 to 5 for unionized associates retiring after June 27, 2005 and for non-unionized associates retiring after October 1, 2005. Effective with these dates in 2005, eligibility for the benefit requires 30 years of service and the benefit ends at age 65. The postretirement health care plan is unfunded.

Amounts included in accumulated other comprehensive income, net of tax, at June 29, 2008, which have not yet been recognized in net periodic benefit cost are as follows (thousands of dollars):

	Pension and SERP Benefits	Postretirement Benefits
Prior service cost (credit)	\$ 450	\$(2,457)
Net actuarial loss	11,381	6,388
	\$11,831	\$ 3,931

Included in accumulated other comprehensive loss at June 29, 2008 are prior service costs of \$79,000 (\$49,000 net of tax) and unrecognized net actuarial losses of \$255,000 (\$158,000 net of tax) expected to be recognized in pension and SERP net periodic benefit cost during 2009.

Included in accumulated other comprehensive loss at June 29, 2008 are prior service credits of \$388,000 (\$241,000 net of tax) and unrecognized net actuarial losses of \$695,000 (\$431,000 net of tax) expected to be recognized in postretirement net periodic benefit cost during 2009.

The following tables summarize the pension, SERP and postretirement plans' income and expense, funded status and actuarial assumptions for the years indicated (thousands of dollars). We use a June 30 measurement date for our pension and postretirement plans.

NOTES TO FINANCIAL STATEMENTS

COMPONENTS OF NET PERIODIC	Pension a 2008	and SERP 2007	Benefits 2006	<u>Pos</u> 200	stretirement I 8 2007	
BENEFIT COST:						
Service cost	\$ 2,018	\$ 1,974	\$ 2,540	\$ 22	1 \$ 219	\$ 232
Interest cost	4,680	4,348	3,924	71	8 688	491
Expected return on plan assets	(6,210)	(5,348)	(4,989)	-		_
Amortization of prior service cost	64	64	20	(37	8) (378) (378)
Amortization of unrecognized net loss	643	473	1,275	70	2 641	528
Net periodic benefit cost	\$ 1,195	\$ 1,511	\$ 2,770	\$ 1,26	3 \$ 1,170	\$ 873
	Ponsion (and SERP	Popofite	Pos	stretirement l	Popofite
	June 29,	and SERF	July 1,	June 2		July 1,
	2008		2007	200	,	2007
WEIGHTED-AVERAGE ASSUMPTIONS	2000		2001	200	<u> </u>	2001
Benefit Obligations:						
Discount rate	7.13%		6.41%	7.13%	6	6.41%
Expected return on plan assets	8.25%		8.5%	n/	-	n/a
Rate of compensation increases	3.5%		3.5%	n/	a	n/a
Net Periodic Benefit Cost:						
Discount rate	6.41%		6.62%	6.41%	6	6.62%
Expected return on plan assets	8.5%		8.5%	n/s	а	n/a
Rate of compensation increases	3.5%		3.5%	n/s	а	n/a
	2008		2007	200	<u>8</u>	2007
CHANGE IN PROJECTED						
BENEFIT OBLIGATION:						
Benefit obligation at beginning of year	\$74,494		\$ 66,953	\$ 11,74		\$ 10,851
Service cost	2,018		1,974	22		219
Interest cost	4,680		4,348	71		688
Plan amendments	167		32	(13	,	4 004
Actuarial (gain) loss	(5,399)		3,773	(44	,	1,221
Benefits paid	(3,021)		(2,586)	(1,24		(1,231)
Benefit obligation at end of year	\$72,939		<u>\$ 74,494</u>	\$ 10,87	<u>1</u>	\$ 11,748
CHANGE IN PLAN ASSETS:						
Fair value of plan assets at beginning of year	\$75,881		\$ 61,989	\$ -	_	\$ —
Actual return on plan assets	(6,864)		9,478	-	_	_
Employer contribution	5,000		7,000	1,24		1,231
Benefits paid	(3,021)		(2,586)	(1,24	<u>4</u>)	(1,231)
Fair value of plan assets at end of year	70,996		75,881		=	
Funded status — propoid (secured) banefit						
Funded status — prepaid (accrued) benefit obligations	\$ (1,943)		\$ 1.387	\$ (10,87	1\	¢ (11 7/8)
obligations	<u>\$ (1,943)</u>		\$ 1,387	\$ (10,67	<u>"</u>	<u>\$ (11,748</u>)
AMOUNTS RECOGNIZED IN						
CONSOLIDATED BALANCE SHEETS:						
Accrued payroll and benefits (current liabilities)	\$ (95)		\$ (143)	\$ (1,08	,	\$ (1,172)
Accrued benefit obligations (long-term liabilities)	(2,606)		(2,855)	(9,78	3)	(10,576)
Prepaid pension obligations (long-term assets)	758		4,385		=	
Net amount recognized	<u>\$ (1,943</u>)		\$ 1,387	\$ (10,87	<u>1</u>)	<u>\$ (11,748</u>)

NOTES TO FINANCIAL STATEMENTS

	Pension and SERP Benefits June 29, 2008	Postretirement Benefits June 29, 2008
CHANGES IN PLAN ASSETS AND BENEFIT OBLIGATIONS RECOGNIZED IN OTHER COMPREHENSIVE INCOME: Net periodic benefit cost	*1.195	\$1,263
Net actuarial (gain) loss Prior service cost Amortization of prior service (cost) credits Amortization of unrecognized net loss	7,675 167 (64) (643)	(441) (131) 378 (702)
Total recognized in other comprehensive income, before tax Total recognized in net periodic benefit cost and other comprehensive income	7,135 \$8.330	(896) \$ 367

The pension benefits have a separately determined accumulated benefit obligation, which is the actuarial present value of benefits based on service rendered and current and past compensation levels. This differs from the projected benefit obligation in that it includes no assumptions about future compensation levels. The following table summarizes the accumulated benefit obligations and projected benefit obligations for the pension and SERP (thousands of dollars):

		Pension				SERP			
	Jun	e 29, 2008	Ju	ly 1, 2007	June	29, 2008	Jul	y 1, 2007	
Accumulated benefit obligation	\$	65,626	\$	65,385	\$	2,434	\$	2,998	
Projected benefit obligation	\$	70,238	\$	71,496	\$	2,701	\$	2,998	

For measurement purposes, a 9 percent annual rate increase in the per capita cost of covered health care benefits was assumed for 2009; the rate was assumed to decrease gradually to 5 percent by the year 2016 and remain at that level thereafter.

The health care cost trend assumption has a significant effect on the postretirement benefit amounts reported. A 1% change in the health care cost trend rates would have the following effects (thousands of dollars):

	<u> 1 70 II</u>	<u>icrease</u>	170 L	<u>recrease</u>
Effect on total of service and interest cost components in fiscal 2008	\$	80	\$	(71)
Effect on postretirement benefit obligation as of June 29, 2008	\$	716	\$	(643)

We employ a total return investment approach whereby a mix of equities and fixed income investments are used to maximize the long-term return of plan assets for a prudent level of risk. Risk tolerance is established through careful consideration of short- and long-term plan liabilities, plan funded status and corporate financial condition. The investment portfolio contains a diversified blend of equity and fixed income investments. Furthermore, equity investments are diversified across U.S. and non-U.S. stocks, as well as growth and value style managers, and small, mid and large market capitalizations. The investment portfolio does not include any real estate holdings. The investment policy of the plan prohibits investment in STRATTEC stock. Investment risk is measured and monitored on an ongoing basis through periodic investment portfolio reviews, annual liability measurements and periodic asset/liability studies. The pension plan weighted-average asset allocations by asset category are as follows:

	Target Allocation	<u>June 29, 2008</u>	July 1, 2007
Equity investments	65%	59%	64%
Fixed-income investments	35%	41%	36%
Total	100%	100%	100%

The expected long-term rate of return on U.S. pension plan assets used to calculate the 2008 net periodic benefit cost was 8.5%. The target asset allocation is 65% public equity and 35% fixed income. The 8.5% is approximated by applying returns of 10% on public equity and 6% on fixed income to the target allocation. The actual historical returns are also relevant. Annualized returns for periods ended June 29, 2008 were 5.58% for 10 years, 8.46% for 15 years and 9.32% for 20 years. Effective June 30, 2008, the expected long-term rate of return was reduced to 8.25%.

We expect to contribute approximately \$3 million to our qualified pension plan, \$95,000 to our SERP and \$1.1 million to our postretirement health care plan in 2009. The following benefit payments, which reflect expected future service, as appropriate, are expected to be paid (thousands of dollars):

	Pension and	Pension and SERP Benefits		
2009	\$	3,346	\$	1,087
2010		3,695		1,206
2011		6.304		1.380

 2012
 4,316
 1,434

 2013
 4,649
 1,478

 2014-2018
 27,317
 4,913

NOTES TO FINANCIAL STATEMENTS

All U.S. associates may participate in a 401(k) Plan. We contribute a fixed percentage up to the first 6 percent of eligible compensation that a participant contributes to the plan. Our contributions totaled approximately \$613,000 in 2008, \$603,000 in 2007 and \$574,000 in 2006.

SHAREHOLDERS' EQUITY

We have 12,000,000 shares of authorized common stock, par value \$.01 per share, with 3,443,209 and 3,519,138 shares issued and outstanding at June 29, 2008 and July 1, 2007, respectively. Holders of our common stock are entitled to one vote for each share on all matters voted on by shareholders.

Our Board of Directors authorized a stock repurchase program to buy back up to 3,639,395 outstanding shares as of June 29, 2008. On August 19, 2008 our Board of Directors authorized an additional 200,000 shares for repurchase under this program. As of June 29, 2008, 3,461,333 shares have been repurchased under this program at a cost of approximately \$130.2 million. Subsequesnt to June 29, 2008 an additional 172,500 shares were repurchased at a cost of approximately \$5.7 million.

EARNINGS PER SHARE (EPS)

Basic earnings per share is computed on the basis of the weighted average number of shares of common stock outstanding during the period. Diluted earnings per share is computed on the basis of the weighted average number of shares of common stock plus the dilutive potential common shares outstanding during the period using the treasury stock method. Dilutive potential common shares include outstanding stock options and restricted stock awards. A reconciliation of the components of the basic and diluted per share computations follows (in thousands, except per share amounts):

		2008			2007			2006	
	Net		Per Share	Net		Per Share	Net		Per Share
	<u>Income</u>	<u>Shares</u>	<u>Amount</u>	<u>Income</u>	<u>Shares</u>	<u>Amount</u>	<u>Income</u>	<u>Shares</u>	<u>Amount</u>
Basic EPS	\$3,267	3,487	\$0.94	\$8,183	3,552	\$2.30	\$12,477	3,716	\$3.36
Stock-based									
compensation		7			3			4	
Diluted EPS	\$3,267	3,494	\$0.94	\$8,183	3,555	\$2.30	\$12,477	3,720	\$3.35

As of June 29, 2008, options to purchase 184,680 shares of common stock at a weighted-average exercise price of \$59.13 were excluded from the calculation of diluted earnings per share because their inclusion would have been anti-dilutive. As of July 1, 2007, options to purchase 230,320 shares of common stock at a weighted-average exercise price of \$59.14 were excluded from the calculation of diluted earnings per share because their inclusion would have been anti-dilutive. As of July 2, 2006, options to purchase 273,130 shares of common stock at a weighted-average exercise price of \$57.70 were excluded from the calculation of diluted earnings per share because their inclusion would have been anti-dilutive.

Weighted

Weighted Average

Aggregate

STOCK OPTION AND PURCHASE PLANS

A summary of stock option activity under the plan is as follows:

		Average		Average Remaining		sic Value	
	Shares		rcise Price	Contractual Term (in years)	(in the	ousands)	
Balance at July 3, 2005	281,860	\$	54.80			-	
Granted	40,000	\$	61.22				
Exercised	(24,220)	\$	43.30				
Expired	(5,000)	\$	54.99				
Terminated	<u>(9,110</u>)	\$	59.59				
Balance at July 2, 2006	283,530	\$	56.53				
Granted	_	\$	_				
Exercised	(7,300)	\$	21.74				
Expired	(35,810)	\$	49.24				
Terminated	(5,000)	\$	56.72				
Balance at July 1, 2007	235,420	\$	58.71				
Granted		\$	_				
Exercised	_	\$	_				
Expired	(47,640)	\$	58.59				
Terminated		\$	_				
Balance at June 29, 2008	187,780	\$	58.74	3.3	\$	3	
Exercisable as of:							
June 29, 2008	148,440	\$	58.09	3.6	\$	3	
July 1, 2007	181,080	\$	58.05	3.2	\$	39	
July 2, 2006	157,350	\$	52.78	4.0	\$	361	

TRATTEC Annual Report

NOTES TO FINANCIAL STATEMENTS

A summary of restricted stock activity under the plan is as follows:

			ited Average rant Date
	<u>Shares</u>	<u>F</u>	<u>air Value</u>
Nonvested Balance at July 3, 2005	_	\$	_
Granted	9,900	\$	51.24
Vested	_	\$	_
Forfeited	(300)	\$	51.24
Nonvested Balance at July 2, 2006	9,600	\$	51.24
Granted	10,000	\$	40.00
Vested	_	\$	_
Forfeited	(200)	\$	40.00
Nonvested Balance at July 1, 2007	19,400	\$	45.56
Granted	10,000	\$	47.78
Vested	_	\$	_
Forfeited		\$	_
Nonvested Balance at June 29, 2008	29,400	\$	46.32

Options granted at a price greater than the market value on the date of grant included above total 40,000 at an exercise price of \$61.22 in 2006.

We have an Employee Stock Purchase Plan to provide substantially all U.S. full-time associates an opportunity to purchase shares of STRATTEC common stock through payroll deductions. A participant may contribute a maximum of \$5,200 per calendar year to the plan. On the last day of each month, participant account balances are used to purchase shares of stock at the average of the highest and lowest reported sales prices of a share of STRATTEC common stock on the NASDAQ Global Market. A total of 100,000 shares may be issued under the plan. Shares issued from treasury stock under the plan totaled 704 at an average price of \$41.62 during 2008, 771 at an average price of \$43.15 during 2007 and 822 at an average price of \$44.70 during 2006. A total of 83,215 shares are available for purchase under the plan as of June 29, 2008.

EXPORT SALES

Export sales are summarized below (thousands of dollars):

	2008	2007	2006
Export Sales	\$25,714	\$30,643	\$34,244
Percent of Net Sales	16%	18%	19%

These sales were primarily to automotive manufacturing assembly plants in Canada and Mexico.

SALES AND RECEIVABLE CONCENTRATION

Sales to our largest customers were as follows (thousands of dollars and percent of total net sales):

	2008		2007	•	2006		
	Sales	%	Sales	%	Sales	%	
General Motors							
Corporation	\$ 45,039	28%	\$ 35,687	21%	\$ 32,887	18%	
Ford Motor Company	19,419	12%	21,013	13%	27,295	15%	
Chrysler LLC	40,209	25%	58,099	35%	58,603	32%	
Delphi Corporation	14,872	9%	18,398	11%	26,721	15%	
	\$119,539	75%	\$133,197	80%	\$145,506	80%	

Receivables from our largest customers were as follows (thousands of dollars and percent of gross receivables):

	June 29, 2	800	July 1, 20	007
	Receivables	%	Receivables	%
General Motors Corporation	\$ 8,367	35%	\$ 8,174	30%
Ford Motor Company	2,030	9%	3,022	11%
Chrysler LLC	6,582	28%	9,965	37%
Delphi Corporation	830	3%	1,116	4%
	\$17,809	75%	\$22,277	82%



REPORTS

REPORT ON MANAGEMENT'S ASSESSMENT OF INTERNAL CONTROL OVER FINANCIAL REPORTING

STRATTEC SECURITY CORPORATION is responsible for the preparation, integrity and fair presentation of the Consolidated Financial Statements included in this annual report. The Consolidated Financial Statements and Notes included in this annual report have been prepared in conformity with accounting principles generally accepted in the United States of America and necessarily include some amounts that are based on management's best estimates and judaments.

We, as management of STRATTEC SECURITY CORPORATION, are responsible for establishing and maintaining effective internal control over financial reporting that is designed to produce reliable financial statements in conformity with United States generally accepted accounting principles. The system of internal control over financial reporting as it relates to the financial statements is evaluated for effectiveness by management and tested for reliability through a program of internal audits. Actions are taken to correct potential deficiencies as they are identified. Any system of internal control, no matter how well designed, has inherent limitations, including the possibility that a control can be circumvented or overridden and misstatements due to error or fraud may occur and not be detected. Also, because of changes in conditions, internal control effectiveness may vary over time. Accordingly, even an effective system of internal control will provide only reasonable assurance with respect to financial statement preparation.

The Audit Committee, consisting entirely of independent directors, meets regularly with management and the independent registered public accounting firm, and reviews audit plans and results, as well as management's actions taken in discharging responsibilities for accounting, financial reporting, and internal control. Grant Thornton LLP, independent registered public accounting firm, has direct and confidential access to the Audit Committee at all times to discuss the results of their examinations.

Management assessed the Corporation's system of internal control over financial reporting as of June 29, 2008, in relation to criteria for effective internal control over financial reporting as described in "Internal Control – Integrated Framework," issued by the Committee of Sponsoring Organizations of the Treadway Commission (COSO). Based on the assessment, management concludes that, as of June 29, 2008, its system of internal control over financial reporting is effective and meets the criteria of the "Internal Control – Integrated Framework." Grant Thornton LLP, independent registered public accounting firm, has issued an attestation report on management's assessment of the Corporation's internal control over financial reporting, which is included herein.

Harold M. Stratton II
Chairman, President and
Chief Executive Officer

Patrick J. Hansen Senior Vice President and Chief Financial Officer

REPORTS

REPORT OF INDEPENDENT REGISTERED PUBLIC ACCOUNTING FIRM

Board of Directors and Shareholders of STRATTEC SECURITY CORPORATION:

We have audited STRATTEC SECURITY CORPORATION'S (a Wisconsin Corporation) and subsidiaries', collectively the "Company," internal control over financial reporting as of June 29, 2008, based on criteria established in Internal Control—Integrated Framework issued by the Committee of Sponsoring Organizations of the Treadway Commission (COSO). The Company's management is responsible for maintaining effective internal control over financial reporting and for its assessment of the effectiveness of internal control over financial reporting, included in the accompanying Report on Management's Assessment of Internal Control over Financial Reporting. Our responsibility is to express an opinion on the Company's internal control over financial reporting based on our audit.

We conducted our audit in accordance with the standards of the Public Company Accounting Oversight Board (United States). Those standards require that we plan and perform the audit to obtain reasonable assurance about whether effective internal control over financial reporting was maintained in all material respects. Our audit included obtaining an understanding of internal control over financial reporting, assessing the risk that a material weakness exists, testing and evaluating the design and operating effectiveness of internal control based on the assessed risk, and performing such other procedures as we considered necessary in the circumstances. We believe that our audit provides a reasonable basis for our opinion.

A company's internal control over financial reporting is a process designed to provide reasonable assurance regarding the reliability of financial reporting and the preparation of financial statements for external purposes in accordance with generally accepted accounting principles. A company's internal control over financial reporting includes those policies and procedures that (1) pertain to the maintenance of records that, in reasonable detail, accurately and fairly reflect the transactions and dispositions of the assets of the company; (2) provide reasonable assurance that transactions are recorded as necessary to permit preparation of financial statements in accordance with generally accepted accounting principles, and that receipts and expenditures of the company are being made only in accordance with authorizations of management and directors of the company; and (3) provide reasonable assurance regarding prevention or timely detection of unauthorized acquisition, use, or disposition of the company's assets that could have a material effect on the financial statements

Because of its inherent limitations, internal control over financial reporting may not prevent or detect misstatements. Also, projections of any evaluation of effectiveness to future periods are subject to the risk that controls may become inadequate because of changes in conditions, or that the degree of compliance with the policies or procedures may deteriorate

In our opinion, the Company maintained, in all material respects, effective internal control over financial reporting as of June 29, 2008, based on criteria established in Internal Control—Integrated Framework issued by COSO.

We also have audited, in accordance with the standards of the Public Company Accounting Oversight Board (United States), the consolidated balance sheets of STRATTEC SECURITY CORPORATION and subsidiaries as of June 29, 2008 and July 1, 2007 and the related consolidated statements of income, shareholders' equity and cash flows for the three years ended June 29, 2008 and our report dated August 19, 2008 expressed an unqualified opinion on those financial statements.

Grant Thornton LLP
Milwaukee, Wisconsin
August 19, 2008



REPORTS

REPORT OF INDEPENDENT REGISTERED PUBLIC ACCOUNTING FIRM

Board of Directors and Shareholders of STRATTEC SECURITY CORPORATION:

We have audited the accompanying consolidated balance sheets of STRATTEC SECURITY CORPORATION (a Wisconsin corporation) and subsidiaries, collectively the "Company," as of June 29, 2008 and July 1, 2007, and the related statements of income, shareholders' equity and cash flows for each of the three years in the period ended June 29, 2008. These financial statements are the responsibility of the Company's management. Our responsibility is to express an opinion on these financial statements based on our audits.

We conducted our audits in accordance with the standards of the Public Company Accounting Oversight Board (United States). Those standards require that we plan and perform the audit to obtain reasonable assurance about whether the financial statements are free of material misstatement. An audit includes examining, on a test basis, evidence supporting the amounts and disclosures in the financial statements. An audit also includes assessing the accounting principles used and significant estimates made by management, as well as evaluating the overall financial statement presentation. We believe that our audits provide a reasonable basis for our opinion.

In our opinion, the financial statements referred to above present fairly, in all material respects, the consolidated financial position of STRATTEC SECURITY CORPORATION and subsidiaries as of June 29, 2008 and July 1, 2007, and the results of its operations and its cash flows for each of the three years in the period ended June 29, 2008 in conformity with accounting principles generally accepted in the United States of America.

As discussed in Notes to Financial Statements under Income Taxes, the Company adopted FASB Interpretation No. 48 ("FIN 48"), Accounting for Uncertainty in Income Taxes, as of July 2, 2007. As discussed in Notes to Financial Statements under Retirement Plans and Postretirement Costs, the Company adopted Statement No.158, Employers' Accounting for Defined Benefit Pension and Other Postretirement Plans, as of July 1, 2007.

We also have audited, in accordance with the standards of the Public Company Accounting Oversight Board (United States), STRATTEC SECURITY CORPORATION'S internal control over financial reporting as of June 29, 2008, based on criteria established in Internal Control—Integrated Framework issued by the Committee of Sponsoring Organizations of the Treadway Commission (COSO) and our report dated August 19, 2008 expressed an unqualified opinion on the effectiveness of internal control over financial reporting.

Grant Thornton LLP
Milwaukee, Wisconsin
August 19, 2008

FINANCIAL SUMMARY

FIVE-YEAR FINANCIAL SUMMARY

The financial data for each period presented below reflects the consolidated results of STRATTEC SECURITY CORPORATION and its wholly owned subsidiaries. The information below should be read in conjunction with "Management's Discussion and Analysis," and the Financial Statements and Notes thereto included elsewhere herein. The following data are in thousands of dollars except per share amounts.

	Fiscal Years							
	2008	2007	2006	2005	<u>2004</u>			
INCOME STATEMENT DATA								
Net sales	\$159,642	\$167,707	\$181,197	\$190,314	\$195,646			
Gross profit	25,551	26,494	37,046	42,776	47,513			
Engineering, selling, and administrative								
expenses	23,962	20,189	22,067	20,688	20,624			
Provision for doubtful accounts, net	-	-	1,622	80	26			
Income from operations	1,589	6,305	13,357	22,008	26,863			
Interest income	2,749	3,611	2,563	1,169	426			
Interest expense	-	-	-	-	-			
Other income, net	230	715	960	320	362			
Minority interest	(76)	75						
Income before taxes	4,492	10,706	16,880	23,497	27,651			
Provision for income taxes	1,225	2,523	4,403	8,459	10,369			
Net income	\$ 3,267	\$ 8,183	\$ 12,477	\$ 15,038	\$ 17,282			
Earnings per share:								
Basic	\$ 0.94	\$ 2.30	\$ 3.36	\$ 3.97	\$ 4.56			
Diluted	0.94	2.30	3.35	3.94	4.49			
Cash dividends delcared per share:	\$ 1.60	-	-	-	-			
BALANCE SHEET DATA								
Net working capital	\$ 70,327	\$81,083	\$ 80,264	\$ 74,619	\$ 68,682			
Total assets	141,713	148,446	154,292	138,090	137,190			
Long-term liabilities	12,389	13,431	10,510	16,271	12,054			
Shareholders' Equity	95,432	102,960	110,275	91,751	89,852			

QUARTERLY FINANCIAL DATA (UNAUDITED)

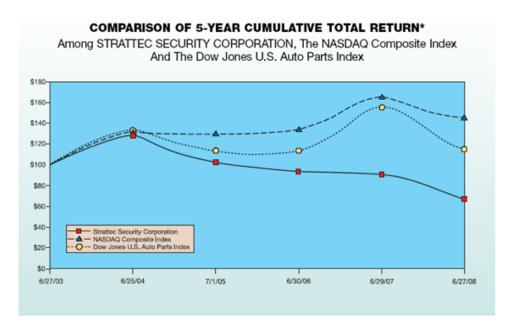
The following data are in thousands of dollars except per share amounts.

		Net Income		Net Income	Earnings F	Per Share	Cash Dividends Declared	Market Price	Per Share
	Quarter	Net Sales	Gross Profit	(Loss)	Basic	Diluted	Per Share	<u>High</u>	Low
2008	First	\$ 42,739	\$ 8,394	\$ 2,419	\$ 0.69	\$ 0.69	\$ 1.15	\$51.04	\$45.03
	Second	39,908	6,906	1,323	0.38	0.38	0.15	49.18	42.00
	Third	38,428	6,267	446	0.13	0.13	0.15	44.87	35.06
	Fourth	38,567	3,984	(921)	(0.27)	(0.27)	0.15	43.95	34.57
	TOTAL	\$159,642	\$ 25,551	\$ 3,267	\$ 0.94	\$ 0.94	\$ 1.60		
2007	First	\$38,050	\$ 5,282	\$ 741	\$ 0.21	\$ 0.21	\$ -	\$48.51	\$37.50
	Second	37,913	5,040	1,094	0.31	0.31	_	47.11	33.85
	Third	45,647	8,354	2,914	0.82	0.82	_	51.40	41.31
	Fourth	46,097	7,818	3,434	0.97	0.97	_	49.89	40.49
	TOTAL	\$167,707	\$ 26,494	\$ 8,183	\$ 2.30	\$ 2.30	\$ -		

Registered shareholders of record at June 29, 2008, were 2,311.

PERFORMANCE GRAPH

The chart below shows a comparison of the cumulative return since June 27, 2003 had \$100 been invested at the close of business on June 27, 2003 in STRATTEC Common Stock, the NASDAQ Composite Index (all issuers), and the Dow Jones U.S. Auto Parts Index. The graph assumes reinvestment of all dividends since June 27, 2003.



	6/27/03	6/25/04	7/1/05	6/30/06	6/29/07	6/27/08
STRATTEC** NASDAQ Composite Index Dow Jones U.S. Auto Parts	100 100	128 129	102 128	94 136	89 164	69 143
Index	100	131	115	115	157	117

^{* \$100} invested on June 27, 2003 in stock or index-including reinvestment of dividends. Indexes calculated on a month-end basis.

^{**} The fiscal year end closing price of STRATTEC Common Stock on June 27, 2003 was \$52.87, the closing price on June 25, 2004 was \$67.57, the closing price on July 1, 2005 was \$53.82, the closing price on June 30, 2006, was \$49.81, the closing price on June 29, 2007 was \$46.97, and the closing price on June 27, 2008 was \$34.99.


DIRECTORS/OFFICERS/SHAREHOLDERS' INFORMATION

41

STRATTEC



STRATTEC Board of Directors: (Left to Right) Frank J. Krejci, Michael J. Koss,





BOARD OF DIRECTORS

Harold M. Stratton II, 60 Chairman, President and Chief Executive Officer

Robert Feitler, 77

Former President and Chief Operating Officer of Weyco Group, Inc. Chairman of the Executive Committee and Director of Weyco Group, Inc.

Michael J. Koss, 54

President and Chief Executive Officer of Koss Corporation Director of Koss Corporation

Frank J. Krejci, 58

President and Chief Executive Officer of Wisconsin Furniture, LLC

David R. Zimmer, 62 Managing Partner of Stonebridge Business Partners





CORPORATE OFFICERS

Harold M. Stratton II. 60

Patrick J. Hansen, 49 Senior Vice President-Chief Financial Officer, Treasurer and Secretary

Donald J. Harrod, 64 Vice President-Engineering and Product

Dennis A. Kazmierski, 56 Vice President-Marketing and Sales

Kathryn E. Scherbarth, 52 Vice President-Milwaukee Operations

Rolando J. Guillot, 40 Vice President-Mexican Operations

Milan R. Bundalo, 57 Vice President-Materials

Brian J. Reetz, 50 Vice President-Security Products

SHAREHOLDERS' INFORMATION

Annual Meeting

The Annual Meeting of Shareholders will convene at 8:00 a.m. (CST) on October 7, 2008, at the Radisson Hotel, 7065 North Port Washington Road, Milwaukee, WI 53217

Common Stock

STRATTEC SECURITY CORPORATION common stock is traded on the NASDAQ Global Market under the symbol: STRT.

Form 10-K

You may receive a copy of the STRATTEC SECURITY CORPORATION Form 10-K, filed with the Securities and Exchange Commission, by writing to the Secretary at STRATTEC SECURITY CORPORATION, 3333 W. Good Hope Road, Milwaukee, WI 53209.

Corporate Governance

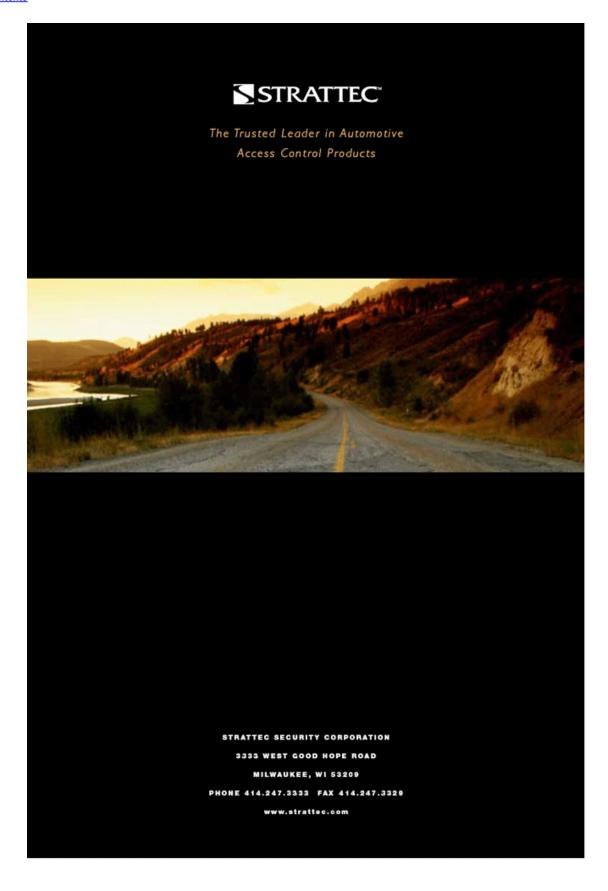
To review the Company's corporate governance, board committee charters and code of business ethics, please visit the "Corporate Governance" section of our Web site at www.strattec.com.

Shareholder Inquiries

Communications concerning the transfer of shares, lost certificates or changes of address should be directed to the Transfer Agent.

Transfer Agent and Registrar

Wells Fargo Bank, N.A. Shareholder Services P.O. Box 64854 St. Paul, MN 55164-0854 1.800.468.9716



CONSENT OF INDEPENDENT REGISTERED PUBLIC ACCOUNTANTS

We have issued our reports dated August 19, 2008, with respect to the consolidated financial statements, schedules and internal control over financial reporting included in the Annual Report of STRATTEC SECURITY CORPORATION on Form 10-K for the year ended June 29, 2008. We hereby consent to the incorporation by reference of said reports in the Registration Statements of STRATTEC SECURITY CORPORATION on Forms S-8 (File No. 333-140715, effective February 14, 2007; 333-103219, effective February 14, 2003; 333-31002, effective February 24, 2000; 333-45221, effective January 30, 1998; and 333-4300, effective April 29, 1996).

/s/ GRANT THORNTON LLP

GRANT THORNTON LLP Milwaukee, Wisconsin August 19, 2008

CERTIFICATION OF CHIEF EXECUTIVE OFFICER PURSUANT TO SECTION 302 OF THE SARBANES-OXLEY ACT OF 2002

I, Harold M. Stratton II, certify that:

- 1. I have reviewed this annual report on Form 10-K of STRATTEC SECURITY CORPORATION;
- 2. Based on my knowledge, this report does not contain any untrue statement of a material fact or omit to state a material fact necessary to make the statements made, in light of the circumstances under which such statements were made, not misleading with respect to the period covered by this report;
- 3. Based on my knowledge, the financial statements, and other financial information included in this report, fairly present in all material respects the financial condition, results of operations and cash flows of the registrant as of, and for, the periods presented in this report;
- 4. The registrant's other certifying officer and I are responsible for establishing and maintaining disclosure controls and procedures (as defined in Exchange Act Rules 13a-15(e) and 15d-15(e)) and internal control over financial reporting (as defined in Exchange Act Rules 13a-15(f) and 15d-15(f)) for the registrant and have:
- (a) designed such disclosure controls and procedures, or caused such disclosure controls and procedures to be designed under our supervision, to ensure that material information relating to the registrant, including its consolidated subsidiaries, is made known to us by others within those entities, particularly during the period in which this report is being prepared;
- (b) designed such internal control over financial reporting, or caused such internal control over financial reporting to be designed under our supervision, to provide reasonable assurance regarding the reliability of financial reporting and the preparation of financial statements for external purposes in accordance with generally accepted accounting principles;
- (c) evaluated the effectiveness of the registrant's disclosure controls and procedures and presented in this report our conclusions about the effectiveness of the disclosure controls and procedures, as of the end of the period covered by this report based on such evaluation; and
- (d) disclosed in this report any change in the registrant's internal control over financial reporting that occurred during the registrant's most recent fiscal quarter (the registrant's fourth fiscal quarter in the case of an annual report) that has materially affected, or is reasonably likely to materially affect, the registrant's internal control over financial reporting; and
- 5. The registrant's other certifying officer and I have disclosed, based on our most recent evaluation of internal control over financial reporting, to the registrant's auditors and the audit committee of registrant's board of directors (or persons performing the equivalent functions):
- (a) all significant deficiencies and material weaknesses in the design or operation of internal control over financial reporting which are reasonably likely to adversely affect the registrant's ability to record, process, summarize and report financial information; and
- (b) any fraud, whether or not material, that involves management or other employees who have a significant role in the registrant's internal control over financial reporting.

Date: August 29, 2008

/s/ Harold M. Stratton II Harold M. Stratton II, Chief Executive Officer

CERTIFICATION OF CHIEF FINANCIAL OFFICER PURSUANT TO SECTION 302 OF THE SARBANES-OXLEY ACT OF 2002

I, Patrick J. Hansen, certify that:

- 1. I have reviewed this annual report on Form 10-K of STRATTEC SECURITY CORPORATION;
- 2. Based on my knowledge, this report does not contain any untrue statement of a material fact or omit to state a material fact necessary to make the statements made, in light of the circumstances under which such statements were made, not misleading with respect to the period covered by this report;
- 3. Based on my knowledge, the financial statements, and other financial information included in this report, fairly present in all material respects the financial condition, results of operations and cash flows of the registrant as of, and for, the periods presented in this report;
- 4. The registrant's other certifying officer and I are responsible for establishing and maintaining disclosure controls and procedures (as defined in Exchange Act Rules 13a-15(e) and 15d-15(e)) and internal control over financial reporting (as defined in Exchange Act Rules 13a-15(f) and 15d-15(f)) for the registrant and have:
- (a) designed such disclosure controls and procedures, or caused such disclosure controls and procedures to be designed under our supervision, to ensure that material information relating to the registrant, including its consolidated subsidiaries, is made known to us by others within those entities, particularly during the period in which this report is being prepared;
- (b) designed such internal control over financial reporting, or caused such internal control over financial reporting to be designed under our supervision, to provide reasonable assurance regarding the reliability of financial reporting and the preparation of financial statements for external purposes in accordance with generally accepted accounting principles;
- (c) evaluated the effectiveness of the registrant's disclosure controls and procedures and presented in this report our conclusions about the effectiveness of the disclosure controls and procedures, as of the end of the period covered by this report based on such evaluation; and
- (d) disclosed in this report any change in the registrant's internal control over financial reporting that occurred during the registrant's most recent fiscal quarter (the registrant's fourth fiscal quarter in the case of an annual report) that has materially affected, or is reasonably likely to materially affect, the registrant's internal control over financial reporting; and
- 5. The registrant's other certifying officer and I have disclosed, based on our most recent evaluation of internal control over financial reporting, to the registrant's auditors and the audit committee of registrant's board of directors (or persons performing the equivalent functions):
- (a) all significant deficiencies and material weaknesses in the design or operation of internal control over financial reporting which are reasonably likely to adversely affect the registrant's ability to record, process, summarize and report financial information; and
- (b) any fraud, whether or not material, that involves management or other employees who have a significant role in the registrant's internal control over financial reporting.

Date: August 29, 2008

/s/ Patrick J. Hansen
Patrick J. Hansen,
Chief Financial Officer

Certification of Periodic Financial Report Pursuant to 18 U.S.C. Section 1350

Pursuant to 18 U.S.C. Section 1350, as adopted pursuant to Section 906 of the Sarbanes-Oxley Act of 2002, each of the undersigned officers of STRATTEC SECURITY CORPORATION (the "Company") certifies that the Annual Report on Form 10-K of the Company for the year ended June 29, 2008 fully complies with the requirements of Section 13(a) of the Securities Exchange Act of 1934 and information contained in that Form 10-K fairly presents, in all material respects, the financial condition and results of operations of the Company.

Dated: August 29, 2008	/s/ Harold M. Stratton II		
	Harold M. Stratton II, Chief Executive Officer		
Dated: August 29, 2008	/s/ Patrick J. Hansen		
	Patrick J. Hansen, Chief Financial Officer		

This certification is made solely for purpose of 18 U.S.C. Section 1350, subject to the knowledge standard contained therein, and not for any other purpose.